

SUPPLEMENTARY REPORT

FISCAL YEAR 2021 - 22

Prepared for

PHSA Research and Academic Development Committee

Prepared by:

Ellen Chesney, Chief Administrative Officer – Research Christie Diamond, Corporate Director, Academic Education Sarah Titcomb, Coordinator, Academic Education Beth Palacios, Research Administration



TABLE OF CONTENTS

Introduction	4
PHSA Student Education Metrics Fiscal Year Summary - PHSA Overall	5
PHSA Aggregate Analysis	6
BUILD STUDENT EDUCATION CAPACITY	
Placement Activity	6
TABLE 1: Total # of Students and Hours by Discipline and Sub-discipline by Fiscal Year	
TABLE 2: MDUG Total # of Distinct Students, Placements and Requested Days – FY 2021-22	
TABLE 3: PGME Total # of Distinct Students, Placements and Requested Days – FY 2021-22	
TABLE 4: Total # of Students by Discipline and Sub-discipline by Month – FY 2021-22	11
TABLE 5: Number of Confirmed and Declined Placement Requests by Educational Institution – FY 2021-22	13
Preceptor/Educator Training	14
TABLE 6: # of Preceptors/Educators Trained by the Educator Pathway Program by Program - FY 2021-22	14
Preceptor Activity	15
FIGURE 1: Number of Preceptors by Student Placement Activity and Fiscal Year - Nursing	
FIGURE 2: Number of Preceptors by Student Placement Activity and Fiscal Year – All Other Disciplines	
FIGURE 3: Number of BCEHS Preceptors & Placement Activity by Course by Fiscal Year	
TABLE 7: Estimated Cost of PHSA Preceptor Time by Discipline and Encounter Type – FY 2021-22	
BUILD EFFECTIVE PARTNERSHIPS AND COLLABORATIONS THAT SUPPORT INNOVATION	
FIGURE 4: Number of Affiliation Agreements by Region and Sector by Fiscal Year	
FIGURE 5: Number of Student Hours by Top 10 Educational Institutions by Fiscal Year – All Disciplines	
TABLE 8: Number of Students by Top 5 Educational Institutions by Program – All Disciplines FY 2021 - 22	
FIGURE 6: Distribution of Student Hours by Placement Setting by Fiscal Year	
FIGURE 7: Percent of Student Hours by Practice Setting by Program by Fiscal Year	
MONITOR THE QUALITY OF CLINICAL LEARNING ENVIRONMENT AND RESULTS	
TABLE 9: Number of New Hires by Discipline for top 85% - FY 2021 - 22	
TABLE 10: Number of PHSA Placements by Educational Institution for New Hires - FY 2021 - 22	
BC CANCER	
BUILD STUDENT EDUCATION CAPACITY	
Placement Activity	
TABLE 11: Total # of Students and Hours by Site, Discipline and Sub-discipline by Fiscal Year	
TABLE 12: MDUG Total # of Distinct Students, Placements and Requested Days by Site and Specialty FY 2021-22	
TABLE 13: PGME Total # of Distinct Students, Placements and Requested Days by Site and Specialty - FY 2021-22	
TABLE 14: # of Students and Hours by Discipline, Site and Reasons for Placement Decline - FY 2021-22	
TABLE 15: Estimated Cost of Preceptor Time by Discipline, Sub-discipline and Encounter Type - FY 2021 -22	
BUILD EFFECTIVE PARTNERSHIPS AND COLLABORATIONS THAT SUPPORT INNOVATION	
TABLE 16: Distribution of Student Placements by Educational Institution and Sub-discipline by Fiscal Year	
BC CHILDREN'S HOSPITAL AND SUNNY HILL HEALTH CENTRE (BCCH)	
BUILD STUDENT EDUCATION CAPACITY	
Placement Activity	
TABLE 17: Total # of Students and Hours by Site, Discipline and Sub-discipline by Fiscal Year	
TABLE 18: MDUG Total # of Distinct Students, Placements and Requested Days by Site and Specialty - FY 2021-22	
TABLE 19: PGME Total # of Distinct Students, Placements and Requested Days by Site and Specialty - FY 2021-22	
TABLE 20: # of Students and Hours by Discipline, Site & Reasons for Placement Decline - FY 2021-22	
TABLE 21: Estimated Cost of Preceptor Time by Discipline, Sub-discipline and Encounter Type – FY 2021-22	
BUILD EFFECTIVE PARTNERSHIPS AND COLLABORATIONS THAT SUPPORT INNOVATION	
TABLE 22: Distribution of Student Placements by Educational Institution and Sub-discipline by FY	
BC WOMEN'S HOSPITAL & HEALTH CENTRE (BCW)	
BUILD STUDENT EDUCATION CAPACITY	
Placement Activity	42



TABLE 23: Total # of Students and Hours by Site, Discipline and Sub-discipline by Fiscal Year	42
TABLE 24: MDUG Total # of Distinct Students, Placements and Requested Days by Site and Specialty - FY 2021-22	43
TABLE 25: PGME Total # of Distinct Students, Placements and Requested Days by Site and Specialty - FY 2021-22	43
TABLE 26: # of Students and Hours by Discipline, Site and Reasons for Placement Decline - FY 2021-22	44
TABLE 27: Estimated Cost of Preceptor Time by Discipline, Sub-discipline and Encounter Type - FY 2021-22	45
BUILD EFFECTIVE PARTNERSHIPS AND COLLABORATIONS THAT SUPPORT INNOVATION	
TABLE 28: Distribution of Student Placements by Educational Institution and Sub-discipline by Fiscal Year	
BC MENTAL HEALTH AND SUBSTANCE USE SERVICES (bcmhsus)	
BUILD STUDENT EDUCATION CAPACITY	
Placement Activity	
TABLE 29: Total # of Students and Hours by Site, Discipline and Sub-discipline by Fiscal Year	
TABLE 30: MDUG Total # of Distinct Students, Placements and Requested Days by Site and Specialty - FY 2021-22	
TABLE 31: PGME Total # of Distinct Students, Placements and Requested Days by Site and Specialty - FY 2021-22	
TABLE 32: # of Students and Hours by Discipline, Site and Reasons for Placement Decline - FY 2021-22	
TABLE 33: Estimated Cost of Preceptor Time by Discipline, Sub-discipline and Encounter Type - FY 2021-22	
BUILD EFFECTIVE PARTNERSHIPS AND COLLABORATIONS THAT SUPPORT INNOVATION	
TABLE 34: Distribution of Student Placements by Educational Institution and Sub-discipline by Fiscal Year	
BC CENTRE FOR DISEASE CONTROL (BCCDC)	
BUILD STUDENT EDUCATION CAPACITY	
Placement Activity	
TABLE 35: Total # of Students and Hours by Site, Discipline and Sub-discipline by Fiscal Year	
TABLE 36: MDUG Total # of Distinct Students, Placements and Requested Days by Site and Specialty - FY 2021-22	
TABLE 37: PGME Total # of Distinct Students, Placements and Requested Days by Site and Specialty — FY 2021-22	
TABLE 38: # of Students and hours by Discipline, Site and Reasons for Placement Decline - FY 2021-22	
TABLE 39: Estimated Cost of Preceptor Time by Discipline, Sub-discipline and Encounter Type - FY 2021-22	
BUILD EFFECTIVE PARTNERSHIPS AND COLLABORATIONS THAT SUPPORT INNOVATION	
TABLE 40: Distribution of Student Placements by Educational Institution and Sub-discipline by Fiscal Year	
BC EMERGENCY HEALTH SERVICES (BCEHS)	
BUILD STUDENT EDUCATION CAPACITY	
Placement Activity	
TABLE 41: Total # of Students and Hours by Course and Fiscal Year	
TABLE 42: Estimated Cost of Preceptor Time by Discipline, Sub-discipline and Encounter Type - FY 2021-22	
BUILD EFFECTIVE PARTNERSHIPS AND COLLABORATIONS THAT SUPPORT INNOVATION	
TABLE 43: Distribution of Student Placements by Educational Institution and Sub-discipline by Fiscal Year	
PHSA LAB, PHARMACY & MEDICAL IMAGING	
BUILD STUDENT EDUCATION CAPACITY	
Placement Activity	
TABLE 44: Total # of Students and Hours by Service, Sub-discipline, Site and Fiscal Year	
TABLE 45: MDUG Total # of Distinct Students, Placements and Requested Days by Site and Specialty - FY 2021-22	
TABLE 46: PGME Total # of Distinct Students, Placements and Requested Days by Site and Specialty - FY 2021-22	
TABLE 47: # of Students and hours by Discipline, Site and Reasons Placement Decline - FY 2021-22	
BUILD EFFECTIVE PARTNERSHIPS AND COLLABORATIONS THAT SUPPORT INNOVATION	
TABLE 49: Distribution of Student Placements by Educational Institution and Sub-discipline by Fiscal Year	
IADLE 43: DISTribution of Student Placements by Educational Institution and Sub-discipline by Fiscal Year	63



INTRODUCTION

This report is a companion document to the *PHSA Research and Student Education Metrics Consolidated Report* and provides further detailed metrics according to PHSA's Student Education Metrics Framework. It reports on metrics across PHSA on Student Education Capacity, Building Effective Partnerships and Collaborations that Support Innovation, and Monitoring the Quality of Clinical Learning Environment and Results. As well, the report includes student education summaries for the following programs: BC Cancer, BC Children's Hospital and Sunny Hill Health Centre, BC Women's Hospital & Health Centre, BC Emergency Health Services, BC Mental Health and Substance Use Services, and BC Centre for Disease Control, as well as Lab, Medical Imaging and Pharmacy. The intent of the report is to:

- Acknowledge, celebrate, and monitor the commitment of PHSA's teams who support student education
- Recognize collaborations with the academic partners across the province
- Provide data to inform operational and strategic decisions, including workforce planning, building capacity for student education, quality practice environments, and priority areas of focus and innovation
- Identify opportunities for further development

The report presents data for the past three fiscal years. As noted in last year's report, impacts to student education from the COVID-19 pandemic can be seen in fiscal year 2020-21. The data from 2021-22 reflects the results of the collaborative responses to ensure continuity in preparing the future health workforce.



PHSA STUDENT EDUCATION METRICS FISCAL YEAR SUMMARY- PHSA OVERALL

Indicator		Key Measure Description	FY 2019-20	FY 2020-21	FY 2021-22
			Value	Value	Value
	1a	Total Number of Student Hours by Program (excludes medical students)	263,099	234,496	315,031
		ВССН	96,351	99,084	120,297
		BCEHS	58,586	34,503	61,668
		BCW	40,904	29,915	45,954
		BCMHSUS (Forensics, MH & Addictions, Burnaby Centre, CHS, Red Fish)	28,193	32,894	38,909
		BC CANCER – all locations	28,229	24,965	30,775
		Sunny Hill	5,845	7,097	10,924
		All Other	4,991	6,038	6,504
	1a	Total Number of Students by Program (excludes medical students)	1,714	1,465	2,130
<u>:</u> <u>₹</u>		BCCH	637	582	797
pac		BCEHS	351	244	439
<u></u>		BCW	367	251	362
lo		BCMHSUS (Forensics, MH & Addictions, Burnaby Centre, CHS, Red Fish)	175	202	262
cati		BC CANCER – all locations	106	104	139
np		Sunny Hill	58	62	97
Build Student Education Capacity		All Other	20	20	34
der	1b	Total Number of Medical Students (Undergraduate & Post-Graduate)			
Stu		Undergraduate Medical Students (annual)	463	451	492
₽		Post-Graduate Medical Students (annual)	851	866	858
Bu	1c	Estimated Cost of Staff Time by Encounter Type**			
		One-to-one	\$4,451,977	\$3,383,777	\$4,843,982
		Group	\$164,119	\$169,070	\$226,859
	1f	Total Number of PHSA declined placement requests in HSPnet**	208	384	377
	1g	Total # of Staff Participants participating in Preceptor/Educator Training			
		Educator Pathway Project (Preceptor/Educator Training)	235	265	526
		BC Emergency Health Services (Preceptor Training)	55	98	57
	1h	Total Number of Preceptors in HSPnet with and without a placement			
		With a placement	369	348	377
		Without a placement	237	325	309
5	2a	Total # of Affiliation Agreements	76	69	75
rships and rt Innovation	2b	Top 5 Education Institutions by student hours-all disciplines			
ps sq lno		BCIT	67,329	57,646	75,262
r shi		University of BC	45,677	39,573	51,366
ig ig		Justice Institute of BC	52,705	29,558	45,456
Parl		Thompson Rivers University	11,014	20,062	22,214
i to		Douglas College	13,582	14,622	17,579
Build Effective Partnerships and Collaborations to Support Innovati	2c	Distribution of Student Hours by Student Education setting**			
d Eff		Hospital	136,879	131,485	175,874
uilc		On Car	58,586	34,503	61,668
8 8		Out Patient/Mixed	56,360	54,479	66,887
_		Other (Population Heath and Corporate)	11,434	14,028	10,602
Results	3a	# of hires at PHSA with previous PE Placement	482(18%)	195 (11%)	483 (12%)

^{**} Excludes undergraduate and post-graduate medical students and paramedics



PHSA AGGREGATE ANALYSIS



Summary data from across PHSA supports the organization's ability to plan and communicate the learning opportunities available for students, as well as monitor our commitments to student education activities.

BUILD STUDENT EDUCATION CAPACITY

Placement Activity

In FY 2021-22, PHSA programs provided 315,030 student hours (excluding medical students), an increase of 80,385 (26%) hours. Disciplines that had more activity (hours) than pre-pandemic levels include: Unit Clerks and Medical Office Assistants, Bachelor of Nursing, Practical Nursing, Nurse Practitioners, Paramedics, Counselling Psychologist, Masters of Social Work, Medical Laboratory Technologist, Clinical Genetics Technologist, and Respiratory Therapists. The following sub-disciplines saw a decrease in activity (hours) than last year: Psychiatric Nursing, Masters of Public Health, Occupational Therapists, Physical Therapist, Speech

Language Pathologists, Audiologist and Radiology Technologists.

All program areas had increases in both total student numbers and total student hours this fiscal year. A breakdown of student hours and students by discipline, sub-discipline and fiscal year can be found in Table 1. This table can be used as a reference for comparing PHSA commitments to student education with our short and long-term workforce planning and other team planning processes.

TABLE 1: Total # of Students and Hours by Discipline and Sub-discipline by Fiscal Year

	FY 1	9-20	FY 2	0-21	FY 21-22		
Discipline/Sub-discipline	Total Student Hours	Total # of Students	Total Student Hours	Total # of Students	Total Student Hours	Total # of Students	
Nursing	107,850	888	99,624	823	123,602	1,069	
Bacc Nursing - BScN/BSN/BN	77,404	608	70,493	610	93,302	813	
Post-RN Specialty	17,824	198	13,276	137	15,329	156	
Psychiatric Nursing Bacc - BScN/BN/RPN Psych	7,844	42	9,344	42	8,196	50	
Nurse Practitioner	2,394	26	2,983	19	3,414	26	
Psychiatric Nursing - Diploma	1,080	3	2,700	8	1,674	7	
Registered Nurse	792	4	588	4	696	3	
Nursing - Masters	268	5	176	2	588	6	
Licensed Practical Nurse	245	2	65	1	404	8	
Paramedic	58,810	379	34,917	277	61,788	454	
Primary Care Paramedic - on-car	43,165	313	27,913	226	55,476	403	
Advanced Care Paramedic - on-car	15,421	38	6,739	18	6,192	36	
Paramedic-Advanced/Critical Care	224	28	264	33	120	15	
Therapist	30,270	111	37,068	122	43,248	134	
Respiratory Therapist	9,800	40	18,620	76	20,580	84	
Radiation Therapist	18,435	39	15,668	39	19,268	43	
Music Therapist	850	1	1,790	3	1,700	2	
Recreation Therapist Degree	985	29	840	3	1,400	4	
Art Therapist	200	2	150	1	300	1	
Technologist/Technician	16,580	55	20,345	72	23,281	84	
Medical Laboratory Technologist	8,250	10	7,875	5	9,750	10	
Sterile Processing Technician			2,396	6	3,188	8	
Clinical Genetics Technologist	900	2	1,840	5	2,870	8	
Sonography Tech	2,359	13	1,881	11	2,450	13	



	FY 1	9-20	FY 2	0-21	FY 21-22		
Discipline/Sub-discipline	Total		Total		Total		
Discipline/ Sub-discipline	Student Hours	Total # of Students	Student Hours	Total # of Students	Student Hours	Total # of Students	
Radiology Tech	3,046	8	3,653	14	1,958	14	
Nuclear Medicine Tech	1,200	15	2,000	25	1,760	22	
Medical Laboratory Assistant	300	2	300	2	600	4	
Electroencephalograph Technologist					480	3	
Perfusionist	450	4	240	3	225	2	
Medical Radiation Technology	75	1					
MRI Technology/Technician			160	1			
Other Health	9,761	54	10,254	26	13,109	51	
Masters of Public Health	8,440	20	10,154	25	7,668	27	
Master of Science in Medical Genetics					4,116	18	
Biomedical Engineer	700	4			525	3	
Community Health and Preventive Medicine					440	2	
Child Life Specialist					360	1	
Counselling - Other			100	1			
Various - Multidisciplinary/Interdisciplinary	90	2					
Community Health Worker	45	1					
Therapeutic Touch Practitioner	486	27					
Social Work	10,242	27	7,717	19	11,962	28	
Master of Social Work	5,862	14	4,882	12	8,257	18	
Bachelor of Social Work	2,680	8	2,835	7	2,485	6	
Child and Youth Care Worker	1,560	4	,		1,220	4	
Social Services Worker Certificate	140	1			,		
Pharmacy	10,658	58	7,982	29	10,448	62	
Pharmacist	9,398	50	7,240	23	9,328	55	
Pharmacy Technician	1,260	8	742	6	1,120	7	
Rehabilitation Sciences	7,928	51	7,032	32	5,663	31	
Occupational Therapist	3,889	19	3,908	18	3,158	15	
Physiotherapist	2,552	25	1,476	7	1,296	7	
Rehabilitation Assistant	565	3	893	4	893	6	
Speech & Language							
Pathologist/Communications	706	3	540	2	317	3	
Audiologist	216	1	216	1			
Administration	4,031	40	3,096	30	7,179	67	
Health Unit Coordinator/Nursing Unit Clerk	2,583	24	1,968	17	5,263	46	
Medical Office Assistant	800	10	560	7	1,772	19	
Medical Transcriptionist	168	2			84	1	
Library and Information Technology					60	1	
Human Resources Management			450	3			
Policy and Planning			70	1			
Communications			48	2			
Clerical - General	360	3		_			
Master of Library and Information Services	120	1					
Psychology	3,248	12	3,515	9	6,300	16	
Psychology (PHD)	,,		2,215	6	2,736	7	
Psychology (Masters)	1,048	6	1,000	2	1,400	4	
Counselling Psychology	2,200	6	300	1	1,364	4	
Clinical Psychology	,	-		_	800	1	
Food & Nutrition	2,720	26	3,088	24	3,096	30	



	FY 1	9-20	FY 2	0-21	FY 2	1-22
Discipline/Sub-discipline	Total Student Hours	Total # of Students	Total Student Hours	Total # of Students	Total Student Hours	Total # of Students
Dietitian	2,720	26	2,976	23	3,096	30
Other			112	1		
Health Information Management	1,002	13			1,153	19
Health Information Management	1,002	13			1,080	18
Other					73	1
Medicine					1,520	12
Midwifery					1,520	12
Non-Health					960	6
Other Non Health Disciplines					960	6
Dental Medicine			8	2	884	65
Doctor of Dental Medicine			8	2	684	60
General Practice Residency					200	5
Management					840	2
Master of Health Administration					840	2
Grand Total	263,099	1,714	234,645	1,465	315,030	2,130



The number of Medical Undergraduates (MDUG) and Post Graduate Medical Education (PGME) students (1,350), placements (5, 525) and days (125,534) for all clinical placements by program can be found in Tables 2 and 3. Total number of days are not representative of actual days worked, rather they are an indicator of time spent in a clinical area.

The Medical Doctor Undergraduate program (MDUG) had a total of 492 distinct students, representing 1,965 placements and 29, 715 days, arriving at PHSA facilities from April 1, 2021 - March 31, 2022. See Table 2 for a breakdown by specialty.

TABLE 2: MDUG Total # of Distinct Students, Placements and Requested Days – FY 2021-22

	ct Students, Flacements and Ret		
Site/Specialty	# of Distinct Students	# of Placements	Total # of Days
Pediatrics	227	391	8,883
Psychiatry	151	305	5,656
Anesthesiology	166	314	3,801
ObGyn	55	111	2,009
Ophthalmology	208	235	1,722
Radiation Oncology	86	120	1,330
Cardiology	42	57	812
Medical Oncology	26	36	805
Family Medicine	21	45	637
Medical Biochemistry	26	41	490
Neurology - Pediatric	23	36	476
Urology	29	41	469
Internal Medicine	24	33	364
Emergency	12	26	364
Otolaryngology	16	30	315
Oncology	17	28	308
Plastic Surgery	18	29	294
Dermatology	9	13	161
Orthopedic Surgery	9	13	140
Infectious Disease	4	9	119
Public Health	5	8	105
Forensic Psychiatry	5	9	98
Diagnostic Radiology	8	11	98
Neurosurgery	4	8	63
Endocrinology	2	4	63
Pathology	2	5	63
Gastroenterology	1	3	35
Medical Genetics	3	4	35
Grand Total	492	1,965	29,715



The Post Graduate Medical Education program (PGME) had a total of 858 distinct students, representing 3,560 placements and 95,819 days, arriving at PHSA facilities from April 1, 2021 – March 31, 2022. See Table 3 for a breakdown by specialty.

TABLE 3: PGME Total # of Distinct Students, Placements and Requested Days – FY 2021-22

Site/Specialty	# of Distinct Students	# of Plcmnts	Total # of Days
Pediatrics	206	709	17,581
ObGyn	119	420	11,368
Psychiatry	73	267	8,754
Emergency	208	262	6,687
Oncology	56	166	4,567
Anesthesiology	60	142	4,042
Radiation Oncology	35	124	3,483
Pathology	42	105	3,000
Diagnostic Radiology	30	103	2,900
Neurology - Pediatric	51	124	2,858
Critical Care	59	83	2,480
Ophthalmology	31	103	2,317
Urology	17	77	2,190
Neonatal Perinatal			
Medicine	35	77	1,778
Dermatology	21	62	1,631
Infectious Disease	32	63	1,571
Endocrinology	23	51	1,532
Medical Genetics	12	56	1,399
Developmental			
Pediatrics	21	48	1,363
Otolaryngology	13	48	1,362
Orthopedic Surgery	20	44	1,304
Orthopedics	17	39	1,169
Nuclear Medicine	14	39	1,160
Cardiology	21	31	878
Emergency Medicine -			
Pediatrics	27	30	802
Gastroenterology	18	27	765
Palliative	18	29	712

Site/Specialty	# of Distinct Students	# of Plcmnts	Total # of Days
General Survey	12	24	679
Rheumatology	16	22	615
Medical Biochemistry	14	19	528
Family Medicine	16	28	469
Neurology	11	16	461
Plastic Surgery	9	15	447
Hematology	11	13	372
Neuroradiology	9	13	364
Neurosurgery	4	11	340
Public Health	6	12	339
Physical Medicine &			
Rehabilitation	6	13	311
Medical Oncology	10	11	297
General Internal			
Medicine	3	9	255
Neuropathology	4	6	166
Cardiac Surgery	2	5	140
Forensic Psychiatry	2	4	119
Geriatric Medicine	3	4	112
Medical Microbiology	2	2	56
Clinical Immunology &			
Allergy - Adult	1	1	28
Gynecological			
Oncology	1	1	28
Infectious Disease -			
Adult	1	1	26
Respirology	1	1	14
Grand Total	858	3,560	95,819



The number of distinct students (1,691, up from 1,221 in the previous FY) by discipline and sub-discipline by month for PHSA Overall is seen in Table 4, allowing the organization to see at a glance the types of students and volumes that have been supported throughout the last fiscal year.

This data can be used to:

- Anticipate student volumes by discipline at each site throughout the calendar year.
- Plan for students in advance, including support for the planning required for preceptor assignment, development, and availability.

Schedule students learning activities such as CST training, and interprofessional collaborative practice events and learning opportunities.

Note: since the length of student placements vary, the students listed in one month may still be on-site in subsequent months. Excluded from these graphs are medical students and on-car paramedic placements whose current practices result in an equal distribution of placements throughout the year.

TABLE 4: Total # of Students by Discipline and Sub-discipline by Month – FY 2021-22

TABLE 4. Total # of Students by	Discipi	inc an	u sub	uisci	piirie k	y IVIOI	1011 1	1 202	1 22				Ammanal
Discipline/Sub-Discipline	Apr	May	Jun	Jul	Aug	Sept	Oct	Nov	Dec	Jan	Feb	Mar	Annual Total
Nursing	87	101	55	3	3	204	115	21	3	259	76	142	1,069
Bacc Nursing - BScN/BSN/BN	48	83	52		3	150	93	14	2	200	62	106	813
Post-RN Specialty	33	8	3			32	16	7		36	10	11	156
Psychiatric Nursing Bacc - BScN/BN/RPN Psych		6				9	3			15		17	50
Nurse Practitioner	3	1		3		9				7	1	2	26
Licensed Practical Nurse							3				3	2	8
Psychiatric Nursing - Diploma		3										4	7
Nursing - Masters						4			1	1			6
Registered Nurse	3												3
Therapist	1	11	13		23	15	11		12	24	11	13	134
Respiratory Therapist			13		13	12	11			12	11	12	84
Radiation Therapist		9			10	2			12	10			43
Recreation Therapist Degree	1									2		1	4
Music Therapist		1				1							2
Art Therapist		1											1
Technologist/Technician	6	11	7	14	9	3	10	1	1	10	8	4	84
Nuclear Medicine Tech	3	1	2	3	3	1	2	1		5		1	22
Radiology Tech		2	4	3	3				1	1			14
Sonography Tech	2	2			2		3			2	2		13
Medical Laboratory Technologist		4		6									10
Sterile Processing Technician							4				4		8
Clinical Genetics Technologist		2	1	2	1							2	8
Medical Laboratory Assistant						2					1	1	4
Electroencephalograph Technologist	1						1			1			3
Perfusionist										1	1		2
Administration	1	9	1	5	7	4	18	6	3	7	4	2	67
Health Unit Coordinator /Nursing Unit Clerk		3	1	4	7	3	15	5	1	4	1	2	46
Medical Office Assistant		6		1		1	3	1	2	3	2		19
Library and Information Technology											1		1
Medical Transcriptionist	1												1
Dental Medicine		1		2	1	56			1	1	1	2	65



General Practice Residency	Discipline/Sub-Discipline	Apr	May	Jun	Jul	Aug	Sept	Oct	Nov	Dec	Jan	Feb	Mar	Annual Total
Pharmacy	Doctor of Dental Medicine		1		1	1	55				1	1		60
Pharmacist	General Practice Residency				1		1			1			2	5
Pharmacy Technician		1	26	5		2	8	2			9	9		62
Other Health	Pharmacist		26	4		2	7	1			8	7		55
Other Health	Pharmacy Technician	1		1			1	1			1	2		7
Master of Science in Medical Genetics 6 12 12 1 2 2 3 2 1 1 1 2 3 1 1 1 2 3 1 1 1 2 3 3 1 1 1 2 3 1 1 1 1 1 1 1 1 1 1 1 1 1 1 1 1 1 1	·	3	21	7			13				7			51
Master of Science in Medical Genetics Signature Signature	Masters of Public Health		21								6			27
Biomedical Engineer	Master of Science in Medical													
Community Health and Preventive Medicine	Genetics			6			12							18
Preventive Medicine	Biomedical Engineer	3												3
Preventive Medicine	Community Health and													
Rehabilitation Sciences	•			1							1			2
Occupational Therapist	Child Life Specialist						1							1
Physiotherapist	Rehabilitation Sciences	2	5		3	2	1		6		5	5	2	31
Physiotherapist					3									15
Rehabilitation Assistant 1 1 2 1 1 1 1 5peech & Language Pathologist/Communications 3 3 3 3 3 4 4 2 4 1 3 1 3 4 4 2 4 1 3 3 3 3 4 4 2 4 1 3 3 4 4 2 4 1	· · · · · · · · · · · · · · · · · · ·	1					1		1			3	1	7
Speech & Language		1	1			2			1				1	6
Pathologist/Communications 3														
Food & Nutrition			3											3
Dietitian		3	5	4			4	2	4	1	3	1	3	30
Social Work									4					30
Master of Social Work 2 12 4 1 Bachelor of Social Work 2 1 3 1 Child and Youth Care Worker 1 1 1 1 1 Health Information Management 18 1 2 1				•			-	_		_	_	_		28
Bachelor of Social Work														18
Child and Youth Care Worker 1 2 2 2 2 2 2 2 2 2 3 6 6 1 3 6 6 1 3 6 6 1 3 6 6 1 3 6 6 1 3 6 6 1 3 6 6 1 3 6 6 1<														6
Health Information Management 18													1	4
Management 18 Health Information 18 Management 18 Psychology 6 8 2 Psychology (PHD) 3 4 3 Counselling Psychology 2 2 3 Psychology (Masters) 1 1 2 Clinical Psychology 1 3 6 6 Paramedic 3 6 6 1 Paramedic-Advanced/ Critical 3 6 6 1 Care 3 6 6 1 Medicine 1 3 7 1 1 Midwifery 1 3 7 1 1 Non-Health 4 1 1 1 Management 1 1 1 1 Master of Health Administration 1 1 1 1 Other 1 1 1 1 1 Health Information 1			_											_
Health Information Management 18		18												18
Management 18 Psychology 6 8 2 Psychology (PHD) 3 4 3 Counselling Psychology 2 2 2 Psychology (Masters) 1 1 2 Clinical Psychology 1 1 2 Paramedic 3 6 6 1 Paramedic-Advanced/ Critical Care 3 6 6 1 Medicine 1 3 7 1 1 Midwifery 1 3 7 1 1 Non-Health 4 1 1 1 Other Non Health Disciplines 4 1 1 1 Management 1 1 1 1 1 Health Information 1 1 1 1 1 1 Management 1 1 1 1 1 1 1 1 1 1 1 1 1														
Psychology 6 8 2 1 Psychology (PHD) 3 4 9 1 Counselling Psychology 2 2 2 2 Psychology (Masters) 1 1 2 2 Clinical Psychology 1 1 2 3 6 6 1 Paramedic 2 3 6 6 1 3 6 6 1 Paramedic-Advanced/ Critical Care 3 6 6 1		18												18
Psychology (PHD) 3 4			6				8	2						16
Counselling Psychology 2 2 0			3				4							7
Psychology (Masters) 1 1 2 3 6 6 1 Clinical Psychology 1 3 6 6 1 Paramedic 3 6 6 1 Care 3 6 6 1 Medicine 1 3 7 1 1 Midwifery 1 3 7 1 1 1 Non-Health 4 1														4
Clinical Psychology 1 3 6 6 1 Paramedic 3 6 6 1 Paramedic-Advanced/ Critical Care 3 6 6 1 Medicine 1 3 7 1 1 Midwifery 1 3 7 1 1 Non-Health 4 1 1 1 Other Non Health Disciplines 4 1 1 1 Management 1 1 1 1 1 Master of Health Administration 1 1 1 1 1 1 1 Health Information Management 1								2						4
Paramedic 3 6 6 1 Paramedic-Advanced/ Critical 3 6 6 1 Care 3 6 6 1 Medicine 1 3 7 1 1 Midwifery 1 3 7 1 1 Non-Health 4 1 1 1 Other Non Health Disciplines 4 1 1 1 Management 1 1 1 1 Other 1 1 1 1 Health Information 1 1 1 1 Management 1 1 1 1 1														1
Paramedic-Advanced/ Critical Care 3 6 6 Medicine 1 3 Midwifery 1 3 Non-Health 4 1 1 Other Non Health Disciplines 4 1 1 Management 1 Master of Health Administration 1 Other 1 Health Information 1 Management 1							_				3	6	6	15
Care 3 6 6 Medicine 1 3 Midwifery 1 3 Non-Health 4 1 1 Other Non Health Disciplines 4 1 1 Management 1 Master of Health Administration 1 Other 1 Health Information 1 Management 1														
Medicine 1 3 7 1 1 Midwifery 1 3 7 1 1 Non-Health 4 1 1 1 Other Non Health Disciplines 4 1 1 1 Management 1 1 1 1 Master of Health Administration 1 1 1 1 Other 1 1 1 1 1 Health Information Management 1 </td <td></td> <td>3</td> <td>6</td> <td>6</td> <td>15</td>											3	6	6	15
Midwifery 1 3 7 1 1 Non-Health 4 1 1 1 Other Non Health Disciplines 4 1 1 1 Management 1 1 1 1 1 Master of Health Administration 1 </td <td></td> <td></td> <td></td> <td>1</td> <td>3</td> <td></td> <td></td> <td></td> <td></td> <td></td> <td></td> <td></td> <td></td> <td>12</td>				1	3									12
Non-Health Other Non Health Disciplines Management Master of Health Administration Other Health Information Management 1 1 1 1 1 1 1 1 1 1 1 1 1														12
Other Non Health Disciplines Management Master of Health Administration Other Health Information Management 1 1 1 1 1 1 1 1 1 1 1 1 1				_			4		1	1		_		6
Management 1 Master of Health Administration 1 Other 1 Health Information 1 Management 1														6
Master of Health Administration 1 Other 1 Health Information 1 Management 1			1						_	-	1			2
Other 1 1														2
Health Information Management 1					1									1
Management 1					-									
					1									1
Grand Total 122 202 93 31 47 334 160 39 22 344 122 175 1,69	Grand Total	122	202	93	31	47	334	160	39	22	344	122	175	1,691



Below is a listing of the number of confirmed and declined placements for some professions of interest identified through health human resource (HHR) planning efforts. This data allows the organization to compare the number of students with workforce planning data and evaluate if targeted approaches to collaborate across programs and academic partners are warranted. For example, this year both social work and nurse practitioners have declined placement requests which may be an opportunity for further exploration, in alignment with PHSA's HHR plan. Table 5 shows the number of confirmed and declined placement requests for a specific profession.

TABLE 5: Number of Confirmed and Declined Placement Requests by Educational Institution – FY 2021-22

Priority Discipline		
Education Institution	Confirmed	Declined
Respiratory Therapist	84	
Thompson Rivers University	84	
Nurse Practitioner	26	10
Athabasca University	1	1
University of British Columbia	7	1
University of Toronto	2	1
University of Victoria	16	7
Master of Social Work	18	14
Dalhousie University		3
Renison University College	3	2
University of British Columbia	8	5
University of British Columbia - Okanagan	2	1
University of the Fraser Valley	1	
Wilfrid Laurier University	2	1
University of Windsor	2	2
Dietitian	30	
University of British Columbia	30	
Bachelor of Social Work	6	11
Douglas College	1	1
Nicola Valley Institute of Technology	1	1
Thompson Rivers University	1	1
University of British Columbia		4
University of Northern British Columbia		1
University of the Fraser Valley	1	1
University of Victoria	1	
Vancouver Island University		2
University of Calgary	1	
Occupational Therapist	15	1
University of British Columbia	15	1
Sonography Tech	13	2
BCIT	13	
College of New Caledonia		2
Medical Laboratory Technologist	10	
BCIT	10	
Physiotherapist	7	
University of British Columbia	7	
Medical Laboratory Assistant	4	2
Vancouver Career College		1
Vancouver Community College	4	1
Perfusionist	2	
BCIT	2	
Grand Total	215	40



Preceptor/Educator Training

Preceptors are PHSA staff who support the learning experiences of students enrolled in a designated program of study with a post-secondary institute, for a defined period of time. Depending on the program or role, preceptors may be known by other terms such as field guides, supervisors, or practice educators.

By sharing their expertise and welcoming prospective members into the role, preceptors make an important contribution to the learning experiences of individual students and to the future members of the healthcare team. The role of preceptor is recognized by the professions, academic institutions, health care organizations and leaders as vital to supporting the delivery of excellent health care.

PHSA staff participation in preceptor development is a key measure of Student Education readiness and an indication of available capacity to support students. Currently, PHSA utilizes the provincially developed Educator Pathway (EP) program to support staff who host students during the clinical placement component of their health care education programs. Level 1 of the Educator Pathway provides key concepts, tools, and resources for preceptors. BCEHS also offers a specific version of the training for Primary Care Paramedic and Advanced Care Paramedic preceptors.

This year, 524 preceptors participated in sessions offered by BC Children's Hospital, BC Women's Hospital & Health Centre, BC Cancer, BCEHS, BC Mental Health and Substance Use Services and PHSA Corporate. See Table 6 below for a breakdown of preceptor training by program and level for fiscal year 2021-22.

The number of preceptors participating in training has increased from 287 to 524 for the Level 1 of the Educator Pathway. This increase can be accounted for through an overall increase in number of training sessions offered, support from area leaders for preceptors to attend training, and more accurate tracking and reporting of participant attendance.

In addition to the Level 1 Educator Pathway sessions offered this year, the Level 2 & 3 sessions of the Educator Pathway Program were offered for a third year. Levels 2 and 3 expand upon key principles taught in Level 1 and provide interprofessional attendees with an array of tools for establishing positive learning environments in clinical settings.

Understanding the current list of preceptors and their participation in training sessions allows PHSA to review its organizational approaches for identifying, supporting and recognizing people in this important role. Future considerations may include advancing the learning sessions and resources that are available to preceptors, launching specific celebration and recognition events, and aligning available preceptors with student education activity planning processes.

TABLE 6: # of Preceptors/Educators Trained by the Educator Pathway Program by Program - FY 2021-22

					, ,		
Level/Course	BCCH/ BCW	BC Cancer	BCCDC	BCEHS	BCMHSUS	PHSA Corporate	PHSA Total
Level 1	126	33		53	63	249	524
Level 2	12	8	2	2	1	20	45
Level 3	2	2	0	2	4	4	14
Total	140	43	2	57	68	273	583



Preceptor Activity

PHSA had a total of 686 active preceptors in FY 2021-22 across all PHSA disciplines, up 13 from 2020-21. While the total number of preceptors increased, the number with an active placement decreased by 29.

The number of preceptors with and without an active placement by fiscal year for nursing is shown in Figure 1 and for non-nursing in Figure 2. Reviewing the number of active preceptors with and without a placement, allows leaders to ensure they have identified and supported people to be preceptors in alignment with both individual team member's goals and overall capacity for supporting students.

Excluded from these data are the BCEHS preceptors, as they do not currently utilize HSPnet for paramedic program placements. In addition, although the PGME and the MDUG programs utilize HSPnet for placement access into particular clinical departments, they do not utilize HSPnet to assign physician preceptors as this is managed by UBC outside of HSPnet.

FIGURE 1: Number of Preceptors by Student Placement Activity and Fiscal Year - Nursing

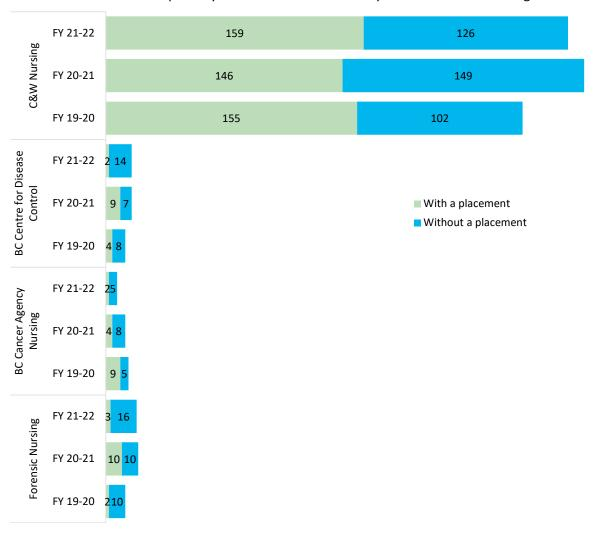
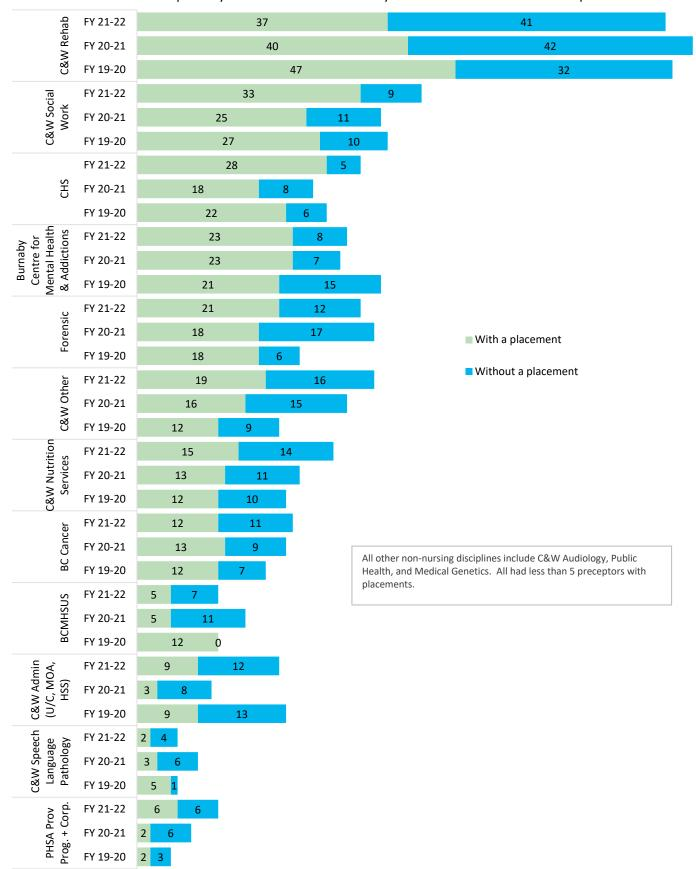




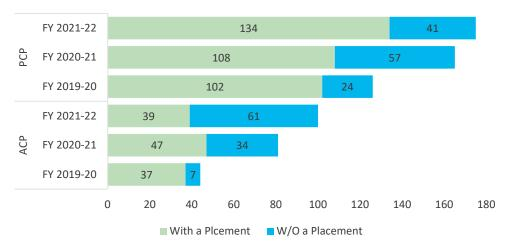
FIGURE 2: Number of Preceptors by Student Placement Activity and Fiscal Year - All Other Disciplines





The number of trained and active preceptors in BC Emergency Health Services (BCEHS) is detailed below in Figure 3. This includes all preceptor and student training for the Primary Care Paramedic and Advanced Care Paramedic courses. While a preceptor may be trained, they may not be actively taking students. Training for preceptors for BCEHS' other programs (Critical Care Paramedic, Infant Transfer Team, and Dispatch) are excluded.

FIGURE 3: Number of BCEHS Preceptors & Placement Activity by Course by Fiscal Year



One element of the total cost of Student Education is staff time related to direct supervision of students. These activities include orientation of the students/faculty to the site, unit and/or program, planning of daily learning activities that meet learning objectives, skill demonstrations, supervision of students while they practice, supporting student performance; and, contributing to student assessments, and evaluations. Approximate costs are calculated using the ratio of staff hour to student hours, 1:20 for group placements, 1:1 for Paramedic placements and 1:5 for all other disciplines for preceptor placements. Hourly wages are either \$40 or \$50 per hour average staff salary cost. Not included in the estimate are costs associated with preceptor training, student education administration, clinical educator time in support of student education activities, equipment and supplies, orientation, ID cards, impact on diagnostics, drugs and therapies, computer access, simulation learning events, or other related costs. There are additional in-kind costs that teams contribute to student education but quantifying the approximate dollarvalue of staff time is one way of acknowledging PHSA's commitment to students and academic partners across the province.

Table 7 shows the estimated cost of staff time by discipline for FY 2021-22. Excluded from this table is estimated cost related to medical students.

TABLE 7: Estimated Cost of PHSA Preceptor Time by Discipline and Encounter Type - FY 2021-22

Discipline	Group	One-to-One	Total
Nursing	\$179,020	\$866,567	\$1,045,587
Paramedic	\$240	\$2,466,720	\$2,466,960
Therapist	\$41,160	\$302,233	\$343,393
Technologist/Technician	\$6,439	\$267,480	\$273,919
Other Health	\$0	\$174,780	\$174,780
Social Work	\$0	\$199,367	\$199,367
Pharmacy	\$0	\$174,133	\$174,133
Administration	\$0	\$95,713	\$95,713
Psychology	\$0	\$105,000	\$105,000
Rehabilitation Sciences	\$0	\$94,380	\$94,380
Food & Nutrition	\$0	\$51,600	\$51,600
Health Information Management	\$0	\$19,208	\$19,208
Non-Health	\$0	\$12,800	\$12,800
Management	\$0	\$14,000	\$14,000
Grand Total	\$226,859	\$4,843,982	\$5,070,841

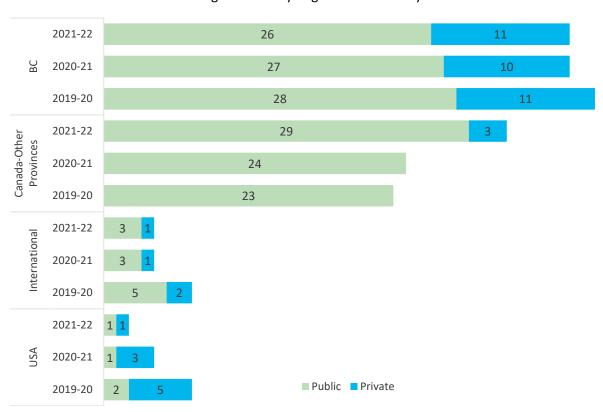


BUILD EFFECTIVE PARTNERSHIPS AND COLLABORATIONS THAT SUPPORT INNOVATION

Student education requires the ongoing cultivation of relationships amongst a range of stakeholders including government, academic institutions, health organizations, regulatory bodies, professional associations, unions, care teams, patients, and the public. In addition to Educational Affiliation Agreements, PHSA participates in a range of formal Advisory Committees, Working Groups and Forums as well as informal and ad hoc meetings and presentations with its partners.

PHSA has affiliation agreements with seventy-five (75) educational institutions, in both the public (79%) and private (21%) sector. See Figure 4 for a breakdown by region and sector. In addition to these, BCEHS has affiliation agreements with JIBC, Columbia Paramedic Academy, and AET Paramedic Academy. PHSA also has affiliation agreements (Inter-health authority agreements) in place with other BC Health Authorities and BC Emergency Health Services to support continuing professional development. Of note is that although private institutions represent about 20% of affiliation agreements, they represent less than 5% of total student practicum hours. For a detailed list of education partners see Appendix C.

FIGURE 4: Number of Affiliation Agreements by Region and Sector by Fiscal Year





While PHSA has 75 partnerships in place, 71% of student practice hours for FY 2021-22 were with ten (10) public institutions (see Figure 5). A detailed listing of student hours by institution, discipline and sub-discipline can be found in Appendix D. PHSA continues to value its relationships with academic partners. Note that student hours for UBC does not include medical student/resident placements.

75,262 67,329 57,646 FY 21-22 39,573 FY 20-21 ■ FY 19-20 11,910 Stenberg **BCIT** University of Thompson Langara Douglas Kwantlen Vancouver Simon Fraser University of British Rivers College College Polytechnic Community University Victoria College Columbia University University College

FIGURE 5: Number of Student Hours by Top 10 Educational Institutions by Fiscal Year – All Disciplines

Table 8 details the total number of students for the top five educational institutions by discipline and sub-discipline by program. The numbers below exclude medical students and paramedics. Site specific detail can be found in the applicable program section.

TABLE 8: Number of Students by Top 5 Educational Institutions by Program – All Disciplines FY 2021 - 22

EDUCATION INSTITUTION	ВС							Grand
Discipline/Sub-discipline	Cancer	ВССН	SunnyHill	BCW	BCMHSUS	BCCDC	PHSA	Total
BCIT	64	173	28	188	1		3	457
Nursing		130	28	163	1			322
Bacc Nursing - BScN/BSN/BN		82	28	55	1			166
Post-RN Specialty		48		108				156
Technologist/Technician	19	40		12				71
Nuclear Medicine Tech	16	6						22
Sonography Tech		1		12				13
Radiology Tech		13						13
Medical Laboratory Technologist		10						10
Clinical Genetics Technologist	3	5						8



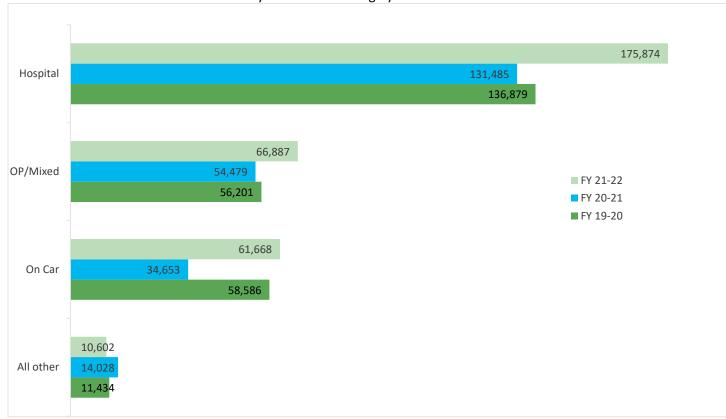
EDUCATION INSTITUTION	ВС				D.Ch.Alleria	D. C. C.	DHO	Grand
Discipline/Sub-discipline	Cancer	ВССН	SunnyHill	BCW	BCMHSUS	BCCDC	PHSA	Total
Electroencephalograph Technologist		3						3
Perfusionist		2						2
Therapist	43							43
Radiation Therapist	43							43
Administration	1			13				14
Medical Office Assistant	1			13			_	14
Non-Health		1					3	4
Other Non Health Disciplines	_	1					3	4
Other Health	1	2						3
Biomedical Engineer	1	2				_	_	3
University of British Columbia	40	211	47	53	65	9	2	427
Nursing	13	73	41	23	52		1	203
Bacc Nursing - BScN/BSN/BN	8	68	41	22	52		1	192
Nurse Practitioner	4	3						7
Nursing - Masters	1	2		1				4
Dental Medicine	8	57						65
Doctor of Dental Medicine	4	56						60
General Practice Residency	4	1						5
Pharmacy		47			7			54
Pharmacist		47			7			54
Food & Nutrition	10	16		2		2		30
Dietitian	10	16		2		2		30
Other Health	6			13	1	7	1	28
Master of Science in Medical Genetics	6			12				18
Masters of Public Health				1	1	7	1	10
Rehabilitation Sciences	2	11	6	2	4			25
Occupational Therapist		6	3	2	4			15
Physiotherapist		5	2					7
Speech & Language								
Pathologist/Communications	2		1					3
Medicine				12				12
Midwifery				12				12
Social Work	1	6		1				8
Master of Social Work	1	6		1				8
Psychology		1			1			2
Psychology (PHD)		1						1
Counselling Psychology					1			1
Langara College		84	8	38	32			162
Nursing		84	8	38	32			162
Bacc Nursing - BScN/BSN/BN		84	8	38	32			162
Douglas College		83	1		60			144
Nursing		65	_		56			121
Bacc Nursing - BScN/BSN/BN		62			20			82
Psychiatric Nursing Bacc - BScN/BN/RPN		02			20			02
Psych		3			36			39
Health Information Management		18			30			18
Health Information Management		18						18
Therapist			1		3			4
Recreation Therapist Degree			1		3			4



EDUCATION INSTITUTION	ВС							Grand
Discipline/Sub-discipline	Cancer	вссн	SunnyHill	BCW	BCMHSUS	BCCDC	PHSA	Total
Social Work					1			1
Bachelor of Social Work					1			1
Vancouver Community College	2	46	5	40	7		6	106
Nursing		31	5	35	5		6	82
Bacc Nursing - BScN/BSN/BN		31	5	35	5		6	82
Technologist/Technician	2	10						12
Sterile Processing Technician		8						8
Medical Laboratory Assistant	2	2						4
Administration		4		5				9
Health Unit Coordinator/Nursing Unit								
Clerk		4		4				8
Medical Transcriptionist				1				1
Rehabilitation Sciences					2			2
Rehabilitation Assistant					2			2
Pharmacy		1						1
Pharmacy Technician		1						1
Grand Total	106	597	89	319	165	9	11	1,296

PHSA programs provides services for people in several care settings. PHSA monitors student activities across placement settings to ensure students have learning opportunities in a variety of patient care settings. See Figure 6 for the distribution of student hours by placement setting.

FIGURE 6: Distribution of Student Hours by Placement Setting by Fiscal Year

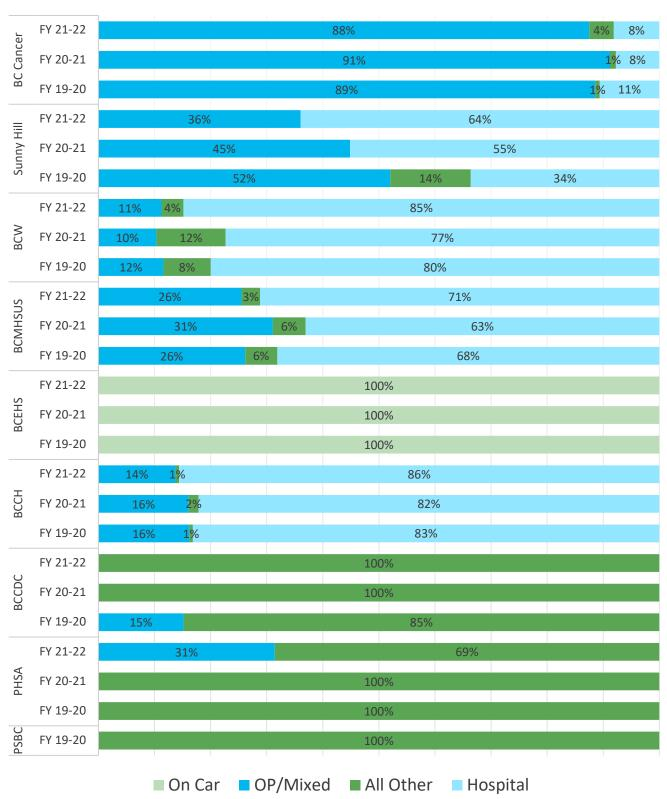


Note: All Other includes Corporate and Population Health



Further breakdown of practice setting by PHSA program is displayed in Figure 7. Please see glossary for definitions of practice settings.

FIGURE 7: Percent of Student Hours by Practice Setting by Program by Fiscal Year





MONITOR THE QUALITY OF CLINICAL LEARNING ENVIRONMENT AND RESULTS

To monitor the quality, make continuous improvements, and resolve any emerging issues; teams, programs, health organizations, academic institutions, government partners and other stakeholders are interested to know more about students' experiences while on their placements. These diverse groups are keen to collaborate on an approach to gather this information in a coordinated way that also attends to the privacy and confidentiality of students' responses.

The processes and approaches for gathering student feedback are varied across discipline, academic program and PHSA programs and include online surveys, formal feedback, meetings and committees, as well as informal suggestions and comments. Currently, PHSA gathers information from a survey embedded in the New Hire Orientation course.

Results from the New Hire Orientation Online Course on Learning Hub, which includes a survey of previous practice placement activities (see Appendix E) are reported for a fifth fiscal year. Combined results are show in Table 9 and 10.

Out of the 3,953 respondents from April 1, 2021 – March 31, 2022, 12% or 483 had a placement at a PHSA site. This is a 1% increase from FY 2020-21, and there was a 225% increase in the total number of survey respondents compared to FY 2020-21. This course is not mandatory so the survey response rate may be lower than actual number of new hires. See Table 9 for a breakdown of new hires by role that represent 85% of the total hires. The top three subdisciplines for new hires with a PHSA placement are Nursing-RN, Medical Lab Assistant, and Medical Lab Technologist.

The top three educational institutions for new hires with a PHSA placement are BCIT, UBC, and JIBC. See Table 10 for a breakdown of new hires with a practice placement by educational intuition for all institutions with over 5 placements.

TABLE 9: Number of New Hires by Discipline for top 85% - FY 2021 - 22

Discipline Name	Number of New Hires (with a PHSA Placement)
Nursing - RN	104
Medical Laboratory Assistant	69
Medical Laboratory Technologist	58
Paramedic - Primary Care	52
Other	37
Unit Clerk /Unit Coordinator	23
Nursing - RPN	17
Medical Office Assistant	15
Public Health	15
Social Work	12
Health Information Management	11

TABLE 10: Number of PHSA Placements by Educational Institution for New Hires - FY 2021 - 22

	Number of New
Educational Institution	Hires (with a PHSA Placement)
BCIT	109
University of British Columbia	65
Other	53
Justice Institute of BC	43
Stenberg College	29
Vancouver Community College	27
Douglas College	27
West Coast College of Health Care	25
Langara College	23
University of Victoria	15
Kwantlen Polytechnic University	14
Simon Fraser University	11
Thompson Rivers University	9
Trinity Western University	7
University of British Columbia - Okanagan	7

BC CANCER



BUILD STUDENT EDUCATION CAPACITY

Placement Activity

In FY 2021-22, BC Cancer provided 30,775 student hours, an increase of 23% from FY 2020-21 (excluding medical students) of which all were one-to-one preceptorships (supervised by a PHSA preceptor/employee). The top 3

disciplines in FY 2021-22 by total student hours are Therapist (64%), Nursing (9%) and Technologists (9%). A breakdown of student hours and students by site, discipline, sub-discipline and fiscal year can be found in Table 11.

TABLE 11: Total # of Students and Hours by Site, Discipline and Sub-discipline by Fiscal Year

	FY 19-	20	FY 2	0-21	FY 21-22		
Discipline/Sub-discipline	Total Student Hours	Total # of Students	Total Student Hours	Total # of Students	Total Student Hours	Total # of Students	
BCC-Van	15,120	72	11,546	61	12,061	74	
Therapist	7,800	18	5,225	15	4,700	13	
Radiation Therapist	6,800	16	5,075	14	4,400	12	
Art Therapist	150	1	150	1	300	1	
Music Therapist	850	1					
Technologist/Technician	2,080	15	3,060	21	2,530	19	
Nuclear Medicine Tech	880	11	1,200	15	1,120	14	
Clinical Genetics Technologist	900	2	1,560	4	1,110	3	
Medical Laboratory Assistant	300	2	300	2	300	2	
Nursing	1,780	9	1,385	6	1,954	13	
Nurse Practitioner	404	3	773	4	982	5	
Bacc Nursing - BScN/BSN/BN	972	4	612	2	852	7	
Nursing - Masters	104	1			120	1	
Registered Nurse	300	1					
Food & Nutrition	1,360	10	736	9	600	7	
Dietitian	1,360	10	736	9	600	7	
Administration	1,460	14	720	7	496	4	
Health Unit Coordinator/Nursing Unit							
Clerk	1,460	14	720	7	496	4	
Other Health			412	1	731	8	
Masters of Public Health			412	1	412	1	
Biomedical Engineer					175	1	
Master of Science in Medical Genetics					144	6	
Social Work					450	1	
Master of Social Work					450	1	
Rehabilitation Sciences	320	4					
Physiotherapist	320	4					
Pharmacy	320	2					
Pharmacy Technician	160	1					
Pharmacist	160	1					
Dental Medicine			8	2	300	8	
General Practice Residency					160	4	
Doctor of Dental Medicine			8	2	140	4	
Psychology					300	1	
Counselling Psychology					300	1	
BCC-Surrey	5,098	13	6,055	19	6,255	18	



						Provincial Health Services Authority			
	FY 19-	20	FY 2	0-21	FY 21-22				
Discipline/Sub-discipline			Total		Total				
Discipline, sub-discipline	Total Student	Total # of	Student	Total # of	Student	Total # of			
	Hours	Students	Hours	Students	Hours	Students			
Therapist	4,923	12	5,303	15	5,675	14			
Radiation Therapist	4,923	12	5,303	15	5,675	14			
Social Work			462	1					
Master of Social Work			462	1					
Psychology					300	1			
Counselling Psychology					300	1			
Other Health	175	1	100	1					
Biomedical Engineer	175	1							
Counselling - Other			100	1					
Administration			150	1	80	1			
Medical Office Assistant					80	1			
Health Unit Coordinator/Nursing Unit									
Clerk			150	1					
Pharmacy					160	1			
Pharmacy Technician					160	1			
Food & Nutrition			40	1	40	1			
Dietitian			40	1	40	1			
BCC-Vic	3,125	8	4,013	13	4,554	11			
Therapist	2,850	5	2,475	4	4,275	7			
Radiation Therapist	2,850	5	2,475	4	4,275	7			
Nursing	100	2	1,038	5					
Nurse Practitioner	100	2	498	2					
Bacc Nursing - BScN/BSN/BN			540	3					
Administration			500	4					
Health Unit Coordinator/Nursing Unit									
Clerk			500	4					
Other Health	175	1							
Biomedical Engineer	175	1							
Technologist/Technician					160	2			
Nuclear Medicine Tech					160	2			
Rehabilitation Sciences					79	1			
Speech & Language									
Pathologist/Communications					79	1			
Food & Nutrition					40	1			
Dietitian					40	1			
BCC-Abbot	3,229	6	3,085	8	4,549	19			
Therapist	3,225	5	2,815	6	3,043	7			
Radiation Therapist	3,225	5	2,815	6	3,043	7			
Administration			270	2	1,426	11			
Health Unit Coordinator/Nursing Unit									
Clerk			270	2	1,286	10			
Medical Office Assistant					140	1			
Food & Nutrition					80	1			
Dietitian					80	1			
Technologist/Technician	4	1							
Radiology Tech	4	1							
BCC-Kel	650	3	216	2	1,858	6			
Therapist					1,238	2			



	FY 19-	20	FY 2	0-21	FY 21-22		
Discipline/Sub-discipline	Total Student Hours	Total # of Students	Total Student Hours	Total # of Students	Total Student Hours	Total # of Students	
Radiation Therapist					1,238	2	
Nursing			104	1	520	3	
Bacc Nursing - BScN/BSN/BN					480	2	
Nurse Practitioner					40	1	
Nursing - Masters			104	1			
Social Work	450	1					
Master of Social Work	450	1					
Pharmacy	160	1					
Pharmacist	160	1					
Food & Nutrition	40	1	112	1			
Other			112	1			
Dietitian	40	1					
Administration					100	1	
Health Unit Coordinator/Nursing Unit Clerk					100	1	
BCC-PG	1,007	4	50	1	1,499	11	
Therapist	638	1			638	1	
Radiation Therapist	638	1			638	1	
Administration	240	2			413	6	
Health Unit Coordinator/Nursing Unit Clerk	240	2			413	6	
Nursing			50	1	370	3	
Nurse Practitioner			50	1	370	3	
Rehabilitation Sciences	130	1			79	1	
Speech & Language Pathologist/Communications	130	1			79	1	
Grand Total	28,229	106	24,965	104	30,775	139	

The Medical Doctor Undergraduate program (MDUG) had a total of 136 distinct students, representing 220 placements and 2,835 days, at BC Cancer facilities from April 1, 2021 – March 31, 2022. See Table 12 for a breakdown by specialty

and site. Please note that the total for the number of distinct students does not represent the sum of the data by site due to the same student having placements in multiple specialties and locations.

TABLE 12: MDUG Total # of Distinct Students, Placements and Requested Days by Site and Specialty FY 2021-22

		<u>, , , </u>	<u> </u>
Site/Specialty	# of Distinct Students	# of Placements	Total # of Days
BCC-Van	72	108	1162
Radiation Oncology	39	48	546
Oncology	17	28	308
Internal Medicine	21	29	280
Diagnostic Radiology	2	3	28
BCC-Kel	26	39	875
Medical Oncology	15	20	644
Radiation Oncology	13	15	147
Internal Medicine	3	4	84
BCC-Surrey	23	33	350
Radiation Oncology	15	19	210



Medical Oncology	9	14	140
BCC-Abbot	15	21	238
Radiation Oncology	15	21	238
BCC-Vic	8	9	105
Radiation Oncology	6	7	84
Medical Oncology	2	2	21
BCC-PG	8	10	105
Radiation Oncology	8	10	105
Grand Total	136	220	2,835

The Post Graduate Medical Education program (PGME) had a total of 228 distinct students, representing 716 placements and 20,159 days, at BC Cancer facilities from April 1, 2021 -March 31, 2022. See Table 13 for a breakdown by specialty and site. Please note that the total for the number of distinct students does not represent the sum of the data by site due to the same student having placements in multiple specialties and locations.

TABLE 13: PGME Total # of Distinct Students, Placements and Requested Days by Site and Specialty - FY 2021-22

Site/Specialty			Total # of
Site/ Specialty	# of Distinct Students	# of Placements	Days
BCC-Van	218	686	19315
Oncology	56	166	4,567
Radiation Oncology	34	111	3,114
Pathology	30	89	2,601
Diagnostic Radiology	26	62	1,718
Dermatology	15	45	1,207
Orthopedics	17	39	1,169
ObGyn	16	35	994
Palliative	17	28	698
General Survey	12	24	679
Nuclear Medicine	14	21	638
Urology	10	19	532
Psychiatry	6	16	517
Neurology	11	16	461
Neuroradiology	7	10	280
Medical Microbiology	2	2	56
Rheumatology	1	1	28
Neuropathology	1	1	28
Clinical Immunology & Allergy - Adult	1	1	28
BCC-Vic	11	18	506
Radiation Oncology	3	6	171
Hematology	5	5	145
Medical Oncology	4	4	103
Psychiatry	1	2	59
Gynecological Oncology	1	1	28
BCC-Surrey	9	9	254
Medical Oncology	5	5	140
Radiation Oncology	4	4	114
BCC-Kel	3	3	84
Radiation Oncology	3	3	84
Grand Total	228	716	20,159



In FY 2021-22, BC Cancer declined a total of 48 placement requests representing 48 students and 9,917 hours. Top reasons for these declines for all sites are shown in Table 14.

The top discipline declined is Administration placements. See Appendix B for all PHSA declines by discipline, program, and reason for FY 2021-22.

TABLE 14: # of Students and Hours by Discipline, Site and Reasons for Placement Decline - FY 2021-22

TABLE 14: # of Students and Hours by Discipline, Site and Reasons for Placement	Decline -	L1 2021-22	
	Decline	Total #	Total # of
Discipline/Site/Detailed Decline Reason	Reason	of	Student
	Total	Students	Hrs
Administration	28	28	3,488
BCC-Abbot	6	6	726
Number of requests exceed scheduling capacity	3	3	320
Number of requests exceeds physical capacity	2	2	256
No experienced/trained staff to precept > Other priorities assigned to staff (e.g.			
Training)	1	1	150
BCC-Kel	1	1	120
No experienced/trained staff to precept	1	1	120
BCC-Surrey	9	9	1,070
No experienced/trained staff to precept	2	2	270
No experienced/trained staff to precept > No trained staff to precept	7	7	800
BCC-Van	12	12	1,572
No experienced/trained staff to precept	3	3	398
Number of requests exceed scheduling capacity	1	1	128
No experienced/trained staff to precept > No trained staff to precept	5	5	640
No experienced/trained staff to precept > Other priorities assigned to staff (e.g.			
Training)	1	1	150
Number of requests exceed available staff or shift rotations	2	2	256
Nursing	12	12	3,269
BCC-Kel	1	1	180
Request not suitable for area requested	1	1	180
BCC-Surrey	1	1	360
No experienced/trained staff to precept	1	1	360
BCC-Van	3	3	862
No experienced/trained staff to precept	1	1	100
Number of requests exceed available space, equipment or technology	1	1	450
Number of requests exceed available staff or shift rotations	1	1	312
BCC-Vic	7	7	1,867
No experienced/trained staff to precept	2	2	768
Number of requests exceed scheduling capacity	3	3	331
No experienced/trained staff to precept > No trained staff to precept	2	2	768
Pharmacy	1	1	160
BCC-Surrey	1	1	160
Number of requests exceed scheduling capacity	1	1	160
Psychology	5	5	1,700
BCC-Abbot	2	2	600
No experienced/trained staff to precept	2	2	600
BCC-Van	3	3	1,100
Number of requests exceed scheduling capacity	2	2	800
Number of requests exceeds physical capacity	1	1	300
Social Work	1	1	450
BCC-Van	1	1	450
Number of requests exceed scheduling capacity	1	1	450
or requests endeed somedaming capacity			



	Decline	Total #	Total # of
Discipline/Site/Detailed Decline Reason	Reason	of	Student
	Total	Students	Hrs
Therapist	1	1	850
BCC-Van	1	1	850
No experienced/trained staff to precept	1	1	850
Grand Total	48	48	9,917

Table 15 shows the estimated cost of staff time by discipline and sub-discipline for FY 2021-22. Excluded from this table is estimated cost related to medical students.

TABLE 15: Estimated Cost of Preceptor Time by Discipline, Sub-discipline and Encounter Type - FY 2021 -22

Discipline	Sub-discipline	Group Cost	One to One Cost	Total Cost
Therapist	Radiation Therapist	\$0	\$256,900	\$256,900
	Art Therapist	\$0	\$4,000	\$4,000
Nursing	Nurse Practitioner	\$0	\$23,200	\$23,200
	Bacc Nursing - BScN/BSN/BN	\$0	\$22,200	\$22,200
	Nursing - Masters	\$0	\$2,000	\$2,000
Technologist/Technician	Nuclear Medicine Tech	\$0	\$17,067	\$17,067
	Clinical Genetics Technologist	\$0	\$14,800	\$14,800
	Medical Laboratory Assistant	\$0	\$4,000	\$4,000
Administration	Health Unit Coordinator/Nursing Unit Clerk	\$0	\$30,593	\$30,593
	Medical Office Assistant	\$0	\$2,933	\$2,933
Food & Nutrition	Dietitian	\$0	\$12,667	\$12,667
Other Health	Masters of Public Health	\$0	\$5,493	\$5,493
	Biomedical Engineer	\$0	\$2,917	\$2,917
	Master of Science in Medical Genetics	\$0	\$2,400	\$2,400
Psychology	Counselling Psychology	\$0	\$10,000	\$10,000
Social Work	Master of Social Work	\$0	\$7,500	\$7,500
Pharmacy	Pharmacy Technician	\$0	\$2,667	\$2,667
Rehabilitation Sciences	Speech & Language Pathologist/Communications	\$0	\$2,640	\$2,640
Grand Total		\$0	\$423,977	\$423,977



BUILD EFFECTIVE PARTNERSHIPS AND COLLABORATIONS THAT SUPPORT INNOVATION

Table 16 shows the distribution of student hours by educational institution and sub-discipline by fiscal year. Of the 17 educational institutions with an active placement in

FY 2021-22, the top three, BCIT, UBC and Sprott-Shaw College, represent 86% of total student hours.

TABLE 16: Distribution of Student Placements by Educational Institution and Sub-discipline by Fiscal Year

Education Institution	Cub dissipling	Tota	al Student Ho	urs
	Sub-discipline Sub-discipline	FY 19-20	FY 20-21	FY 21-2
BCIT		20,569	18,728	21,91
	Radiation Therapist	18,435	15,668	19,26
	Clinical Genetics Technologist	900	1,560	1,11
	Nuclear Medicine Tech	880	1,200	1,28
	Biomedical Engineer	350		17
	Bacc Nursing - BScN/BSN/BN		300	
	Medical Office Assistant			8
	Radiology Tech	4		
University of British Col	umbia	3,186	1,652	3,73
	Dietitian	1,400	776	76
	Bacc Nursing - BScN/BSN/BN	612	312	97
	Nurse Practitioner	404	556	83
	Master of Social Work			45
	Physiotherapist	320		
	Pharmacist	320		
	Speech & Language Pathologist/Communications	130		15
	General Practice Residency			16
	Doctor of Dental Medicine		8	14
	Master of Science in Medical Genetics			14
	Nursing - Masters			12
Sprott-Shaw College				89
	Health Unit Coordinator/Nursing Unit Clerk			89
Stenberg College			240	64
	Health Unit Coordinator/Nursing Unit Clerk		240	48
	Pharmacy Technician			16
City University of				
Seattle				60
C'	Counselling Psychology			60
Simon Fraser			412	11
University	Masters of Dublic Health			41
University of Vietoria	Masters of Public Health	204	412	41 41
University of Victoria	Nursa Drastitioner	204	619	
	Nurse Practitioner	100	515	41
Kwamblan Dalukashnia II	Nursing - Masters	104	104	20
Kwantlen Polytechnic U		360		36
Vancounar Art Thoras	Bacc Nursing - BScN/BSN/BN	360	150	36
Vancouver Art Therapy		150	150	30
Vanaguuga Carara	Art Therapist	150	150	30
Vancouver Community	_	1,760	900	30
	Health Unit Coordinator/Nursing Unit Clerk	1,460	600	
	Medical Laboratory Assistant	300	300	30



-1 v v v v		Tota	Total Student Hours	
Education Institution	Sub-discipline	FY 19-20	FY 20-21	FY 21-22
Ashton College				270
	Health Unit Coordinator/Nursing Unit Clerk			270
Sprott Shaw College				256
	Health Unit Coordinator/Nursing Unit Clerk			256
University of the Fraser	Valley		300	150
	Health Unit Coordinator/Nursing Unit Clerk		300	150
Athabasca University			250	150
	Nurse Practitioner		250	150
College of New Caledoni	a			143
	Health Unit Coordinator/Nursing Unit Clerk			143
Vancouver Career Colleg	ge			140
	Medical Office Assistant			140
Okanagan College				100
	Health Unit Coordinator/Nursing Unit Clerk			100
Camosun College			500	
	Health Unit Coordinator/Nursing Unit Clerk		500	
Capilano University		850		
	Music Therapist	850		
University of British Colu	ımbia - Okanagan	450		
	Master of Social Work	450		
Camosun College/Univer	rsity of Victoria		540	
	Bacc Nursing - BScN/BSN/BN		540	
Ryerson University			112	
	Other		112	
University of Waterloo			462	
	Master of Social Work		462	
Selkirk College		240		
	Health Unit Coordinator/Nursing Unit Clerk	240		
CDI College		160		
	Pharmacy Technician	160		
Trinity Western Universi	ty		100	
	Counselling - Other		100	
Thompson Rivers Univer	sity	300		
	Registered Nurse	300		
Grand Total		28,229	24,965	30,775

BC CHILDREN'S HOSPITAL AND SUNNY HILL HEALTH CENTRE (BCCH)



BUILD STUDENT EDUCATION CAPACITY

Placement Activity

In FY 2021-22, BC Children's and Sunny Hill Health Centre provided 131,221 student hours, a 24% increase over FY 2020-21 (excluding medical students) of which 53% were one-to-one preceptorships (supervised by a PHSA preceptor/employee) and 47% were group placements

(supervised by an instructor provided by the educational institution). Nursing placements represent 47% of total student hours in FY 2021-22. A breakdown of student hours and students by site, discipline, sub-discipline and fiscal year can be found in Table 17.

TABLE 17: Total # of Students and Hours by Site, Discipline and Sub-discipline by Fiscal Year

TIBLE 171 Fotal III of Stadelies and Hodis Sy	FY 1		FY 2		FY 21-22	
Discipline/Sub-discipline	Total Student Hours	Total # of Students	Total Student Hours	Total # of Students	Total Student Hours	Total # of Students
ВССН	96,351	637	99,084	582	120,297	797
Nursing	51,734	439	45,839	387	53,980	467
Bacc Nursing - BScN/BSN/BN	41,990	323	38,766	324	46,254	395
Post-RN Specialty	5,316	83	3,313	43	3,920	48
Nurse Practitioner	1,321	15	1,312	10	1,714	15
Psychiatric Nursing Bacc - BScN/BN/RPN Psych	2,712	16	2,448	10	1,272	5
Registered Nurse	396	2			600	2
Nursing - Masters					220	2
Therapist	9,850	41	19,470	77	21,430	85
Respiratory Therapist	9,800	40	18,620	76	20,580	84
Music Therapist			850	1	850	1
Art Therapist	50	1				
Technologist/Technician	12,137	26	15,404	40	18,351	51
Medical Laboratory Technologist	8,250	10	7,875	5	9,750	10
Sterile Processing Technician			2,396	6	3,188	8
Radiology Tech	3,042	7	3,653	14	1,958	14
Clinical Genetics Technologist			280	1	1,760	5
Nuclear Medicine Tech	320	4	800	10	480	6
Electroencephalograph Technologist					480	3
Medical Laboratory Assistant					300	2
Perfusionist	450	4	240	3	225	2
Sonography Tech					210	1
Medical Radiation Technology	75	1				
MRI Technology/Technician			160	1		
Pharmacy	8,748	47	7,782	28	9,480	54
Pharmacist	7,808	41	7,040	22	8,520	48
Pharmacy Technician	940	6	742	6	960	6
Social Work	4,497	11	3,264	8	6,624	15
Master of Social Work	2,937	7	3,264	8	5,404	11
Child and Youth Care Worker	1,560	4			1,220	4
Rehabilitation Sciences	4,138	26	3,554	16	2,298	12
Occupational Therapist	1,794	8	1,788	8	1,182	6



	FY 1	9-20	FY 2	0-21	FY 21-22	
	Total	3 20	Total	<u> </u>	Total	<u></u>
Discipline/Sub-discipline	Student	Total # of	Student	Total # of	Student	Total # of
	Hours	Students	Hours	Students	Hours	Students
Physiotherapist	1,372	14	1,044	5	936	5
Rehabilitation Assistant	180	1	218	1	180	1
Speech & Language						
Pathologist/Communications	576	2	288	1		
Audiologist	216	1	216	1		
Psychology	1,500	5	1,700	4	2,056	4
Psychology (PHD)			1,400	3	1,256	3
Clinical Psychology					800	1
Counselling Psychology	900	3				
Psychology (Masters)	600	2	300	1		
Food & Nutrition	1,080	12	1,880	11	1,696	16
Dietitian	1,080	12	1,880	11	1,696	16
Administration	1,225	13	80	1	1,496	13
Health Unit Coordinator/Nursing Unit						
Clerk	105	1			1,052	9
Medical Office Assistant	640	8	80	1	384	3
Library and Information Technology					60	1
Master of Library and Information						
Services	120	1				
Clerical - General	360	3				
Health Information Management	1,002	13			1,080	18
Health Information Management	1,002	13			1,080	18
Other Health	440	4	40	1	1,122	4
Masters of Public Health			40	1	412	1
Child Life Specialist					360	1
Biomedical Engineer	350	2			350	2
Various -						
Multidisciplinary/Interdisciplinary	90	2				
Dental Medicine					584	57
Doctor of Dental Medicine					544	56
General Practice Residency					40	1
Non-Health					100	1
Other Non Health Disciplines					100	1
Paramedic			72	9		
Paramedic-Advanced/Critical Care			72	9		
SunnyHill	5,845	58	7,097	62	10,924	97
Nursing	1,984	15	4,284	51	7,200	82
Bacc Nursing - BScN/BSN/BN	1,964	14	4,284	51	7,200	82
Nursing - Masters	20	1	, -		,	
Rehabilitation Sciences	2,046	14	2,253	10	1,450	9
Occupational Therapist	801	5	1,344	6	632	3
Physiotherapist	860	7	432	2	360	2
Rehabilitation Assistant	385	2	225	1	300	3
Speech & Language	303		223		300	
Pathologist/Communications			252	1	158	1
Other Health	840	2		_	1,224	3
Masters of Public Health	840	2			1,224	3
Social Work	900	2			490	2



	FY 1	9-20	FY 20-21		FY 21-22	
Discipline/Sub-discipline	Total Student Hours	Total # of Students	Total Student Hours	Total # of Students	Total Student Hours	Total # of Students
Master of Social Work	900	2			490	2
Therapist	75	25	560	1	560	1
Recreation Therapist Degree	75	25	560	1	560	1
Grand Total	102,196	695	106,181	644	131,221	894

The Medical Doctor Undergraduate program (MDUG) had a total of 405 distinct students, representing 1,385 placements and 21,882 days at BC Children's Hospital and Sunny Hill Health Centre facilities from April 1, 2021 – March 31, 2022. See Table 18 for a breakdown by site and specialty. Please note that the total for the number of distinct students does not represent the sum of the data by site due to the same student having placements in multiple specialties and locations.

TABLE 18: MDUG Total # of Distinct Students, Placements and Requested Days by Site and Specialty - FY 2021-22

			1 1 1 1 1 1 1 1 1 1 1 1 1 1 1 1 1 1 1 1
Site/Specialty	# of Distinct Students	# of Placements	Total # of Days
ВССН	405	1385	21882
Pediatrics	227	391	8,883
Psychiatry	147	295	5,558
Anesthesiology	137	141	1,785
Ophthalmology	208	235	1,722
Cardiology	42	57	812
Medical Biochemistry	26	41	490
Neurology - Pediatric	23	36	476
Urology	29	41	469
Emergency	12	26	364
Otolaryngology	16	30	315
Plastic Surgery	18	29	294
Dermatology	9	13	161
Orthopedic Surgery	9	13	140
Infectious Disease	4	9	119
Diagnostic Radiology	6	8	70
Neurosurgery	4	8	63
Pathology	2	5	63
Endocrinology	2	4	63
Gastroenterology	1	3	35
Grand Total	405	1,385	21,882



The Post Graduate Medical Education program (PGME) had a total of 630 distinct students, representing 2,123 placements and 56,765 days, arriving at BC Children's Hospital and Sunny Hill Health Centre facilities from April 1, 2021 – March 31, 2022. See Table 19 for a breakdown by site and specialty. Please note that the total for the number of distinct students does not represent the sum of the data by site due to the same student having placements in multiple specialties and locations.

TABLE 19: PGME Total # of Distinct Students, Placements and Requested Days by Site and Specialty - FY 2021-22

ADEC 13.1 GIVE TOTAL III OF DISTINCT			
Site/Specialty	# of Distinct Students	# of Placements	Total # of Days
ВССН	628	2,067	55,178
Pediatrics	206	682	16,993
Psychiatry	63	223	7,301
Emergency	207	261	6,659
Neurology - Pediatric	51	124	2,858
Critical Care	59	83	2,480
Ophthalmology	31	103	2,317
Anesthesiology	42	67	1,957
ObGyn	45	62	1,657
Endocrinology	23	51	1,532
Otolaryngology	13	48	1,362
Orthopedic Surgery	20	44	1,304
Urology	17	43	1,227
Infectious Disease	21	37	99!
Cardiology	21	31	878
Diagnostic Radiology	16	28	81:
Gastroenterology	18	27	76!
Rheumatology	15	21	58
Medical Biochemistry	14	19	52
Nuclear Medicine	14	18	52:
Plastic Surgery	9	15	44
Dermatology	12	17	42
Medical Genetics	9	18	40
Neurosurgery	4	11	340
Physical Medicine & Rehabilitation	5	9	19
Family Medicine	4	8	16
Cardiac Surgery	2	5	140
Neuropathology	3	5	13
Neuroradiology	3	3	84
Medical Oncology	1	2	54
Geriatric Medicine	1	1	28
Hematology	1	1	28
SunnyHill	25	56	1,58
Developmental Pediatrics	21	48	1,363
Physical Medicine & Rehabilitation	2	4	112
Pediatrics	3	4	112
Grand Total	630	2,123	56,76



In FY 2021-22, BCCH and Sunny Hill declined a total of 113 placement requests representing 132 students and 26,978 hours (Note: Requests are for individual and group placements which is why the number of students exceeds

the number of requests.) Top reasons for these declines for all disciplines are shown in Table 20. The top discipline declined is nursing placements. See Appendix B for all PHSA declines by discipline, program and reason for FY 2021-22.

TABLE 20: # of Students and Hours by Discipline, Site & Reasons for Placement Decline - FY 2021-22

Discipline/Site/Detailed Decline Reason	Decline Reason Total	Total # of Students	Total # of Student Hrs
Nursing	86	105	20,504
ВССН	80	99	19,463
Closure of beds, unit or program during placement period	3	3	456
Exceptional circumstances (provide explanation)	21	24	5,879
No experienced/trained staff to precept	2	2	225
Number of requests exceed scheduling capacity	13	19	1,396
Number of requests exceeds physical capacity	17	24	4,455
Request not suitable for area requested	2	2	283
No experienced/trained staff to precept > No trained staff to precept	3	6	720
No experienced/trained staff to precept > Other priorities assigned to staff (e.g. Training)	3	3	724
Number of requests exceed available space, equipment or technology	1	1	360
Number of requests exceed available staff or shift rotations	9	9	3,318
Placement request error	6	6	1,647
SunnyHill	6	6	1,041
Number of requests exceeds physical capacity	1	1	195
Student not suitable for area requested	2	2	144
Number of requests exceed available staff or shift rotations	2	2	507
Placement request error	1	1	195
Social Work	5	5	2,358
ВССН	4	4	1,908
Exceptional circumstances (provide explanation)	1	1	462
No experienced/trained staff to precept	3	3	1,446
SunnyHill	1	1	450
No experienced/trained staff to precept	1	1	450
Psychology	5	5	2,100
ВССН	4	4	1,800
No Reply from Destination (RC users)	1	1	300
Number of requests exceeds physical capacity	2	2	1,100
Request not suitable for area requested	1	1	400
SunnyHill	1	1	300
No Reply from Destination (RC users)	1	1	300
Administration	12	12	1,520
ВССН	11	11	1,392
No experienced/trained staff to precept	2	2	240
No Reply from Destination (RC users)	5	5	640
No experienced/trained staff to precept > No trained staff to precept	4	4	512
SunnyHill	1	1	128
No Reply from Destination (RC users)	1	1	128
Rehabilitation Sciences	1	1	200
SunnyHill	1	1	200
Closure of beds, unit or program during placement period	1	1	200



Discipline/Site/Detailed Decline Reason	Decline Reason Total	Total # of Students	Total # of Student Hrs
Pharmacy	1	1	160
BCCH	1	1	160
Number of requests exceed available staff or shift rotations	1	1	160
Technologist/Technician		1	120
BCCH	1	1	120
Exceptional circumstances (provide explanation)	1	1	120
Non-Health	2	2	16
ВССН	2	2	16
Request not suitable for area requested	2	2	16
Grand Total	113	132	26,978

Table 21 shows the estimated cost of staff time by discipline and sub-discipline for FY 2021-22. Excluded from this table is estimated cost related to medical students.

TABLE 21: Estimated Cost of Preceptor Time by Discipline, Sub-discipline and Encounter Type – FY 2021-22

Discipline	Sub-discipline	Group Cost	One to One Cost	Total Cost
Nursing	Bacc Nursing - BScN/BSN/BN	\$90,790	\$285,633	\$376,423
	Post-RN Specialty	\$4,800	\$33,333	\$38,133
	Nurse Practitioner	\$0	\$28,567	\$28,567
	Psychiatric Nursing Bacc - BScN/BN/RPN Psych	\$0	\$21,200	\$21,200
	Registered Nurse	\$0	\$10,000	\$10,000
	Nursing - Masters	\$0	\$3,667	\$3,667
Therapist	Music Therapist	\$0	\$11,333	\$11,333
	Recreation Therapist Degree	\$0	\$7,467	\$7,467
	Respiratory Therapist	\$41,160	\$0	\$41,160
Technologist/Technician	Medical Laboratory Technologist	\$0	\$130,000	\$130,000
	Radiology Tech	\$64	\$25,680	\$25,744
	Clinical Genetics Technologist	\$0	\$23,467	\$23,467
	Electroencephalograph Technologist	\$0	\$6,400	\$6,400
	Nuclear Medicine Tech	\$0	\$6,400	\$6,400
	Medical Laboratory Assistant	\$0	\$4,000	\$4,000
	Perfusionist	\$0	\$3,000	\$3,000
	Sonography Tech	\$0	\$2,800	\$2,800
	Sterile Processing Technician	\$6,375	\$0	\$6,375
Pharmacy	Pharmacist	\$0	\$142,000	\$142,000
	Pharmacy Technician	\$0	\$16,000	\$16,000
Social Work	Master of Social Work	\$0	\$98,233	\$98,233
	Child and Youth Care Worker	\$0	\$20,333	\$20,333
Rehabilitation Sciences	Occupational Therapist	\$0	\$30,225	\$30,225
	Physiotherapist	\$0	\$21,600	\$21,600
	Rehabilitation Assistant	\$0	\$8,000	\$8,000
	Speech & Language Pathologist/Communications	\$0	\$2,640	\$2,640
Other Health	Masters of Public Health	\$0	\$21,813	\$21,813
	Child Life Specialist	\$0	\$6,000	\$6,000
	Biomedical Engineer	\$0	\$5,833	\$5,833



Discipline	Sub-discipline	Group Cost	One to One Cost	Total Cost
Psychology	Psychology (PHD)	\$0	\$20,933	\$20,933
	Clinical Psychology	\$0	\$13,333	\$13,333
Food & Nutrition	Dietitian	\$0	\$28,267	\$28,267
Administration	Health Unit Coordinator/Nursing Unit Clerk	\$0	\$14,027	\$14,027
	Medical Office Assistant	\$0	\$5,120	\$5,120
	Library and Information Technology	\$0	\$800	\$800
Health Information				
Management	Health Information Management	\$0	\$14,400	\$14,400
Non-Health	Other Non Health Disciplines	\$0	\$1,333	\$1,333
Grand Total		\$143,189	\$1,073,838	\$1,217,028



Table 22 shows the distribution of student hours by educational institution and sub-discipline by fiscal year. Of the 28 educational institutions with an active placement in

FY 2021-22, the top three, BCIT, UBC, and Thompson Rivers University, represent 61% of all student hours.

TABLE 22: Distribution of Student Placements by Educational Institution and Sub-discipline by FY

Education locality time	Sub dissipling	Total Student Hours			
Education Institution	Sub-discipline Sub-discipline	FY 19-20	FY 20-21	FY 21-22	
BCIT		24,869	23,169	30,141	
	Medical Laboratory Technologist	8,250	7,875	9,750	
	Bacc Nursing - BScN/BSN/BN	6,501	6,768	10,940	
	Post-RN Specialty	5,316	3,313	3,920	
	Radiology Tech	3,042	3,653	1,926	
	Clinical Genetics Technologist		280	1,760	
	Nuclear Medicine Tech	320	800	480	
	Perfusionist	450	240	225	
	Medical Office Assistant	640	80		
	Biomedical Engineer	350		350	
	Electroencephalograph Technologist			480	
	Sonography Tech			210	
	Magnetic Resonance Imaging (MRI) Technology/Tech	inician	160		
	Other Non Health Disciplines			100	
Iniversity of British Columbia		26,237	25,436	29,230	
,	Bacc Nursing - BScN/BSN/BN	8,474	8,112	12,224	
	Pharmacist	7,808	7,040	8,320	
	Occupational Therapist	2,595	3,132	1,814	
	Master of Social Work	2,025	1,688	2,700	
	Physiotherapist	2,232	1,476	1,296	
	Dietitian	1,040	1,880	1,696	
	Speech & Language Pathologist/Communications	576	540	158	
	Psychology (PHD)		1,000	16	
	Nurse Practitioner	441	312	202	
	Counselling Psychology	600			
	Doctor of Dental Medicine			544	
	Audiologist	216	216		
	Nursing - Masters	20		220	
	Master of Library and Information Services	120			
	Various - Multidisciplinary/Interdisciplinary	90			
	General Practice Residency			40	
	Masters of Public Health		40		
Thompson Rivers Univers		10,100	18,620	21,180	
	Respiratory Therapist	9,800	18,620	20,580	
	Registered Nurse	300		600	
Douglas College		9,915	10,782	9,769	
.0	Bacc Nursing - BScN/BSN/BN	7,720	9,142	7,049	
	Psychiatric Nursing Bacc - BScN/BN/RPN Psych	1,448	1,080	1,080	
	Health Information Management	672	_,,,,,	1,080	
	Recreation Therapist Degree	75	560	560	
Langara College		12,049	6,942	8,520	



Education Institution	Sub-discipline	Total Student Hours			
	Sub-discipline	FY 19-20	FY 20-21	FY 21-22	
	Bacc Nursing - BScN/BSN/BN	12,049	6,942	8,520	
Kwantlen Polytechnic Un	iversity	7,818	7,482	6,971	
	Bacc Nursing - BScN/BSN/BN	6,458	6,114	6,779	
	Psychiatric Nursing Bacc - BScN/BN/RPN Psych	1,264	1,368	192	
	Registered Nurse	96			
Vancouver Community C	ollege	525	5,195	6,714	
	Sterile Processing Technician		2,396	3,188	
	Bacc Nursing - BScN/BSN/BN		2,352	2,646	
	Pharmacy Technician	300	222	160	
	Rehabilitation Assistant	225	225		
	Health Unit Coordinator/Nursing Unit Clerk			420	
	Medical Laboratory Assistant			300	
Trinity Western Universit	ty	2,352	3,240	3,456	
	Bacc Nursing - BScN/BSN/BN	2,352	3,240	3,456	
University of the Fraser V	/alley	1,650		2,726	
•	Child and Youth Care Worker	1,200		1,220	
	Bacc Nursing - BScN/BSN/BN			1,056	
	Master of Social Work	450		450	
Simon Fraser University		1,440	300	2,476	
,	Masters of Public Health	840		1,236	
	Psychology (PHD)			1,240	
	Psychology (Masters)	600	300	, -	
University of Windsor				1,220	
	Clinical Psychology			800	
	Master of Social Work			420	
University of Victoria	The state of the s	1,110	800	1,212	
omversity of victoria	Nurse Practitioner	810	400	1,212	
	Psychology (PHD)	010	400		
	Counselling Psychology	300	400		
Wilfrid Laurier University		462	338	950	
vviiiria Ladrici Omversity	Master of Social Work	462	338	950	
Renison University Colleg	1	402	338	924	
Remison Oniversity Cones	Master of Social Work			924	
Sprott-Shaw College	Waster or Social Work			896	
Sprott-Snaw Conege	Health Unit Coordinator/Nursing Unit Clerk			512	
	Medical Office Assistant			384	
Capilano University	Medical Office Assistant	160	1,068	850	
Capitatio Offiversity	Music Therapist	100	850		
	Rehabilitation Assistant	160		850	
Chambana Callana	Renabilitation Assistant		218	7.00	
Stenberg College	Dhawa a Tashaisia	1,105	520	760	
	Pharmacy Technician	640	520	640	
	Clerical - General	360		400	
l lais sausibus af Ta	Health Unit Coordinator/Nursing Unit Clerk	105	600	120	
University of Toronto	N Danakiki a sa		600	500	
	Nurse Practitioner		600	300	
	Pharmacist			200	
University of British Colu		450	900	450	
	Master of Social Work	450	900	450	
Lakehead University				400	



		Total Student Ho	ırs	
Education Institution	Sub-discipline	FY 19-20	FY 20-21	FY 21-22
	Masters of Public Health			400
Queens University				400
	Bacc Nursing - BScN/BSN/BN			400
Camosun College/Univer	sity of Victoria			384
	Bacc Nursing - BScN/BSN/BN			384
Okanagan College		180		360
	Rehabilitation Assistant	180		360
McMaster University		360		360
	Child Life Specialist			360
	Child and Youth Care Worker	360		
CDI College				160
	Pharmacy Technician			160
College of the North Atla				120
	Rehabilitation Assistant			120
Langara College				60
	Library and Information Technology			60
Camosun College				32
	Radiology Tech			32
Vancouver Art Therapy Ir	nstitute	50		
	Art Therapist	50		
Justice Institute of BC			72	
	Paramedic-Advanced/Critical Care		72	
York University			338	
	Master of Social Work		338	
University of Northern Br	ritish Columbia	450		
	Master of Social Work	450		
McGill University		400		
	Bacc Nursing - BScN/BSN/BN	400		
HealthcareCAN		70		
	Health Information Management	70		
Center for Distance Educ	ation	225		
	Health Information Management	225		
University of Saskatchew	an	40		
	Dietitian	40		
Confederate College		75		
	Medical Radiation Technology	75		
Athabasca University		70	380	
	Bacc Nursing - BScN/BSN/BN		380	
	Nurse Practitioner	70		
CAN-Cdn Healthcare Asso	ociation	35		
	Health Information Management	35		
Grand Total		102,196	106,181	131,221

BC WOMEN'S HOSPITAL & HEALTH CENTRE (BCW)



BUILD STUDENT EDUCATION CAPACITY

Placement Activity

In FY 2021-22, BCW provided 45,954 student hours, an increase of 54% from FY 2020-21 (excluding medical students) of which 59% were one-to-one preceptorships (supervised by a PHSA preceptor/employee) and 41% were group placements (supervised by an instructor provided by

the educational institution). Nursing placements represent 73% of total student hours in FY 2021-22. A breakdown of student hours and students by site, discipline, sub-discipline, and fiscal year can be found in Table 23.

TABLE 23: Total # of Students and Hours by Site, Discipline and Sub-discipline by Fiscal Year

	FY 1	9-20	FY 2	0-21	FY 21-22	
Discipline/Sub-discipline	Total		Total		Total	
Discipline, Sub-discipline	Student	Total # of	Student	Total # of	Student	Total # of
	Hours	Students	Hours	Students	Hours	Students
BCW	40,905	367	29,915	251	45,954	362
Nursing	31,511	272	24,080	200	33,775	279
Bacc Nursing - BScN/BSN/BN	18,386	149	13,685	104	22,018	168
Post-RN Specialty	12,508	115	9,963	94	11,409	108
Nurse Practitioner	473	5			308	:
Nursing - Masters	144	3	72	1	40	
Psychiatric Nursing Bacc - BScN/BN/RPN Psych			360	1		
Other Health	3,846	35	2,472	6	4,824	15
Master of Science in Medical Genetics					3,972	1
Masters of Public Health	3,360	8	2,472	6	852	
Therapeutic Touch Practitioner	486	27				
Technologist/Technician	2,359	13	1,881	11	2,240	1
Sonography Tech	2,359	13	1,881	11	2,240	1
Administration	1,106	11	680	8	2,144	2
Medical Office Assistant	160	2	480	6	1,040	1
Health Unit Coordinator/Nursing Unit Clerk	778	7	200	2	1,020	
Medical Transcriptionist	168	2			84	
Social Work	675	2	450	1	450	
Master of Social Work	675	2	450	1	450	
Medicine					1,520	1
Midwifery					1,520	1
Food & Nutrition	40	1	160	1	440	
Dietitian	40	1	160	1	440	
Paramedic	224	28	192	24	120	1
Paramedic-Advanced/Critical Care	224	28	192	24	120	1
Rehabilitation Sciences	144	1			369	
Occupational Therapist	144	1			369	
Pharmacy	500	3				
Pharmacy Technician	160	1				
Pharmacist	340	2				
Psychology	500	1				
Counselling Psychology	500	1				
Health Information Management					73	



	FY 1	9-20	FY 20-21		FY 21-22	
Discipline/Sub-discipline	Total Student Hours	Total # of Students	Total Student Hours	Total # of Students	Total Student Hours	Total # of Students
Other					73	1
Grand Total	40,905	367	29,915	251	45,954	362

The Medical Doctor Undergraduate program (MDUG) had a total of 212 distinct students, representing 343 placements and 4,795 days, arriving at BC Women's Hospital facilities from April 1, 2021 - March 31, 2022. See Table 24 for a breakdown by site and specialty. Please note that the total for the number of distinct students does not represent the sum of the data by site due to the same student having placements in multiple specialties and locations.

TABLE 24: MDUG Total # of Distinct Students, Placements and Requested Days by Site and Specialty - FY 2021-22

Site/Specialty	# of Distinct Students	# of Placements	Total # of Days
BCW	212	343	4,795
Anesthesiology	166	173	2,016
ObGyn	55	111	2,009
Family Medicine	21	45	637
Psychiatry	7	10	98
Medical Genetics	3	4	35
Grand Total	212	343	4,795

The Post Graduate Medical Education program (PGME) had a total of 295 distinct students, representing 671 placements and 17,503 days, arriving at BC Women's Hospital facilities from April 1, 2021 - March 31, 2022. See Table 25 for a breakdown by site and specialty. Please note that the total for the number of distinct students does not represent the sum of the data by site due to the same student having placements in multiple specialties and locations.

TABLE 25: PGME Total # of Distinct Students, Placements and Requested Days by Site and Specialty - FY 2021-22

Site/Specialty	# of Distinct Students	# of Placements	Total # of Days
BCW	295	671	17,503
ObGyn	119	323	8,717
Anesthesiology	38	75	2,085
Neonatal Perinatal Medicine	35	77	1,778
Medical Genetics	9	38	997
Emergency Medicine - Pediatrics	27	30	802
Infectious Disease	20	24	520
Psychiatry	7	16	509
Pediatrics	14	23	476
Urology	12	15	431
Diagnostic Radiology	11	13	370
Family Medicine	12	18	280
General Internal Medicine	3	9	255
Hematology	6	7	199
Geriatric Medicine	3	3	84
Grand Total	295	671	17,503



In FY 2021-22, BCW declined a total of 64 placement requests representing 65 students and 15,356 hours. Requests are for individual and group placements which is why the number of students exceeds the number of

requests. Top reasons for these declines for all sites are shown in Table 26. The top discipline declined is nursing placements. See Appendix B for all PHSA declines by discipline, program, and reason for FY 2021-22.

TABLE 26: # of Students and Hours by Discipline, Site and Reasons for Placement Decline - FY 2021-22

Discipline/Site/Detailed Decline Reason	Decline Reason Total	Total # of Students	Total # of Student Hrs
Nursing	42	43	10,418
BCW	42	43	10,418
Closure of beds, unit or program during placement period	1	1	195
Exceptional circumstances (provide explanation)	3	3	667
No experienced/trained staff to precept	2	2	883
No Reply from Destination (RC users)	1	2	160
Number of requests exceed scheduling capacity	1	1	408
Number of requests exceeds physical capacity	14	14	2,719
Request not suitable for area requested	5	5	1,224
Individual student not suitable for area requested	3	3	984
Number of requests exceed available staff or shift rotations	3	3	936
On-Site Hazard/Event > Outbreak (e.g. COVID)	1	1	220
Placement request error	7	7	1,878
Clinical service(s) has changed	1	1	144
Administration	11	11	1,344
BCW	11	11	1,344
No Reply from Destination (RC users)	1	1	80
Number of requests exceed scheduling capacity	1	1	128
Number of requests exceeds physical capacity	5	5	640
Request not suitable for area requested	1	1	128
No experienced staff to precept > Other priorities assigned to staff (Training)	3	3	368
Social Work	3	3	1,332
BCW	3	3	1,332
Exceptional circumstances (provide explanation)	1	1	462
No experienced/trained staff to precept	1	1	450
Request not suitable for area requested	1	1	420
Technologist/Technician	3	3	1,150
BCW	3	3	1,150
Number of requests exceed available staff or shift rotations	2	2	1,000
Alternate location identified by RA (new PR created)	1	1	150
Psychology	2	2	800
BCW	2	2	800
No experienced/trained staff to precept	1	1	500
No Reply from Destination (RC users)	1	1	300
Pharmacy	1	1	180
BCW	1	1	180
Number of requests exceeds physical capacity	1	1	180
Medicine	2	2	132
BCW	2	2	132
Number of requests exceeds physical capacity	2	2	132
Grand Total	64	65	15,356



Table 27 shows the estimated cost of staff time by discipline for FY 2021-22. Excluded from this table is estimated cost related to medical students.

TABLE 27: Estimated Cost of Preceptor Time by Discipline, Sub-discipline and Encounter Type - FY 2021-22

			One to One	
Discipline	Sub-discipline	Group Cost	Cost	Total Cost
Nursing	Bacc Nursing - BScN/BSN/BN	\$33,253	\$145,283	\$178,536
	Post-RN Specialty	\$13,043	\$103,200	\$116,243
	Nurse Practitioner	\$0	\$5,125	\$5,125
	Nursing - Masters	\$0	\$667	\$667
Other Health	Master of Science in Medical Genetics	\$0	\$66,200	\$66,200
	Masters of Public Health	\$0	\$11,360	\$11,360
Technologist/Technician	Sonography Tech	\$0	\$29,867	\$29,867
Administration	Medical Office Assistant	\$0	\$13,867	\$13,867
	Health Unit Coordinator/Nursing Unit Clerk	\$0	\$13,600	\$13,600
	Medical Transcriptionist	\$0	\$1,120	\$1,120
Social Work	Master of Social Work	\$0	\$7,500	\$7,500
Food & Nutrition	Dietitian	\$0	\$7,333	\$7,333
Rehabilitation Sciences	Occupational Therapist	\$0	\$6,150	\$6,150
Paramedic	Paramedic-Advanced/Critical Care	\$300	\$0	\$300
Grand Total		\$46,595	\$411,272	\$457,867



Table 28 shows the distribution of student hours by educational institution and sub-discipline by fiscal year. Of the 11 educational institutions with an active placement in

FY 2021-22, the top three, BCIT, UBC, and Langara, represent 83% of all student hours.

TABLE 28: Distribution of Student Placements by Educational Institution and Sub-discipline by Fiscal Year

Education Institution	Cub dissipling	Tota	l Student Ho	ours
	Sub-discipline Sub-discipline	FY 19-20	FY 20-21	FY 21-22
BCIT		20,679	15,252	22,158
	Post-RN Specialty	12,508	9,963	11,409
	Bacc Nursing - BScN/BSN/BN	5,652	2,928	7,469
	Sonography Tech	2,359	1,881	2,240
	Medical Office Assistant	160	480	1,040
University of British Colum	bia	6,310	2,872	9,887
	Bacc Nursing - BScN/BSN/BN	4,733	2,640	3,056
	Master of Science in Medical Genetics			3,972
	Midwifery			1,520
	Master of Social Work	225		450
	Dietitian	40	160	440
	Occupational Therapist	144		369
	Counselling Psychology	500		
	Pharmacist	340		
	Nurse Practitioner	288		
	Nursing - Masters	40	72	40
	Masters of Public Health			40
Langara College		6,105	2,808	6,126
	Bacc Nursing - BScN/BSN/BN	5,619	2,808	6,126
	Therapeutic Touch Practitioner	486		•
Vancouver Community Col	· · · · ·	1,904	1,424	3,024
,	Bacc Nursing - BScN/BSN/BN	1,536	1,224	2,520
	Health Unit Coordinator/Nursing Unit Clerk	200	200	420
	Medical Transcriptionist	168		84
Kwantlen Polytechnic Univ		730	4,085	2,847
,	Bacc Nursing - BScN/BSN/BN	730	3,725	2,847
	Psychiatric Nursing Bacc - BScN/BN/RPN Psych		360	
Stenberg College		738		600
0 0	Health Unit Coordinator/Nursing Unit Clerk	578		600
	Pharmacy Technician	160		
Simon Fraser University		3,360	2,472	412
,	Masters of Public Health	3,360	2,472	412
University of Alberta			,	400
,	Masters of Public Health			400
University of Victoria		739		308
	Nurse Practitioner	185		308
	Master of Social Work	450		
	Nursing - Masters	104		
Justice Institute of BC		224	192	120
	Paramedic-Advanced/Critical Care	224	192	120



Education Institution	Cub dissipling	Total Student Hours		
	Sub-discipline	FY 19-20	FY 21-22	
Saskatchewan Polytechnic				73
	Health Information Management			73
Douglas College		116		
	Bacc Nursing - BScN/BSN/BN	116		
University of British Columb	ia - Okanagan		450	
	Master of Social Work		450	
Trinity Western University			360	
	Bacc Nursing - BScN/BSN/BN		360	
Grand Total		40,905	29,915	45,954

BC MENTAL HEALTH AND SUBSTANCE USE SERVICES (BCMHSUS)



BUILD STUDENT EDUCATION CAPACITY

Placement Activity

In FY 2021-22, BCMHSUS provided 38,909 student hours, a 19% increase over FY 2020-21 (excluding medical students) of which 62% were one-to-one preceptorships (supervised by a PHSA preceptor/employee) and 38% were group placements (supervised by an instructor provided by the educational institution). Nursing placements represent 64%

of total student hours in FY 2021-22. A breakdown of student hours and students by site, discipline, sub-discipline and fiscal year can be found in Table 29. Note: during FY 21-22 Burnaby Center (BbyCtrMH) closed and Red Fish Healing Center (RFHC) opened, and the student placements at both sites is reflected accordingly below.

TABLE 29: Total # of Students and Hours by Site, Discipline and Sub-discipline by Fiscal Year

	FY 1	9-20	FY 20-21		FY 21-22	
Discipline/Sub-discipline	Total		Total		Total	
Discipline/Sub-discipline	Student	Total # of	Student	Total # of	Student	Total # of
	Hours	Students	Hours	Students	Hours	Students
Forensic	8,232	40	9,590	60	12,557	75
Nursing	3,496	24	6,023	48	5,917	51
Bacc Nursing - BScN/BSN/BN	2,496	16	3,627	33	5,128	47
Psychiatric Nursing Bacc - BScN/BN/RPN Psych	1,000	8	1,676	13	789	4
Psychiatric Nursing - Diploma			720	2		
Social Work	2,419	6	2,037	5	1,528	4
Bachelor of Social Work	1,519	4	2,037	5	1,190	3
Master of Social Work	900	2			338	1
Psychology	500	1	715	3	2,244	6
Psychology (PHD)			415	2	1,480	4
Counselling Psychology	500	1	300	1	764	2
Rehabilitation Sciences	888	4	675	3	1,388	6
Occupational Therapist	888	4	225	1	975	4
Rehabilitation Assistant			450	2	413	2
Pharmacy	640	2			640	5
Pharmacist	640	2			640	5
Therapist	245	2	140	1	840	3
Recreation Therapist Degree	245	2	140	1	840	3
Other Health	45	1				
Community Health Worker	45	1				
RFHC					12,169	114
Nursing					10,566	110
Bacc Nursing - BScN/BSN/BN					6,396	74
Psychiatric Nursing Bacc - BScN/BN/RPN Psych					3,786	32
Psychiatric Nursing - Diploma					384	4
Psychology					1,025	2
Psychology (Masters)					1,025	2
Social Work					450	1
Master of Social Work					450	1



	FY 19-20		FY 20-21		FY 21-22	
	Total		Total		Total	
Discipline/Sub-discipline	Student	Total # of	Student	Total # of	Student	Total # of
	Hours	Students	Hours	Students	Hours	Students
Administration					128	1
Health Unit Coordinator/Nursing Unit Clerk					128	1
BbyCtrMH	14,027	102	16,120	110	7,743	37
Nursing	12,169	93	12,676	100	5,625	30
Psychiatric Nursing Bacc - BScN/BN/RPN Psych	3,333	15	4,140	16	2,349	9
Bacc Nursing - BScN/BSN/BN	7,660	74	6,328	75	1,890	17
Psychiatric Nursing - Diploma	1,080	3	1,620	5	1,290	3
Registered Nurse	96	1	588	4	96	1
Therapist	560	1	940	2	850	1
Music Therapist			940	2	850	1
Recreation Therapist Degree	560	1				
Social Work	427	2	1,054	3	525	1
Bachelor of Social Work	287	1	798	2	525	1
Social Services Worker Certificate	140	1	, , , ,	_	5_3	_
Master of Social Work			256	1		
Psychology	448	4	700	1	375	2
Psychology (Masters)	448	4	700	1	375	2
Rehabilitation Sciences	263	1	551	3		_
Occupational Therapist	263	1	551	3		
Pharmacy	160	1	200	1	168	2
Pharmacist	160	1	200	1	168	2
Other Health		_		_	200	1
Community Health and Preventive Medicine					200	1
CHS	3,033	21	4,316	24	4,496	31
Nursing	2,509	19	3,338	21	2,940	22
Bacc Nursing - BScN/BSN/BN	2,264	17	2,563	17	2,536	14
Licensed Practical Nurse	245	2	65	1	404	8
Psychiatric Nursing - Diploma			360	1	101	
Nurse Practitioner			350	2		
Social Work	524	2	450	1	420	1
Bachelor of Social Work	524	2	430	1	420	1
Master of Social Work	324		450	1	720	
Administration			128	1	896	7
Health Unit Coordinator/Nursing Unit Clerk			128	1	768	6
Medical Office Assistant			120	1	128	1
Psychology			400	1	120	1
Psychology (PHD)			400	1		
Other Health			400	1	240	1
Community Health and Preventive Medicine					240	1
MentHthAdc	2,902	12	2,868	8	1,945	5
Other Health						4
Masters of Public Health	1,615 1,615	4	1,920 1,920	4	1,270 1,270	4
	1,052	5	1,920		1,270	4
Nursing PscN/PSN/PN		_		3		
Bacc Nursing - BScN/BSN/BN Psychiatric Nursing Bacc - BScN/BN/BBN Bsych	156	1	88 720	1		
Psychiatric Nursing Bacc - BScN/BN/RPN Psych	800	3	720	2		
Nurse Practitioner	96	1			C75	4
Social Work Master of Social Work					675 675	1



	FY 1	9-20	FY 20-21		FY 21-22	
Discipline/Sub-discipline	Total Student Hours	Total # of Students	Total Student Hours	Total # of Students	Total Student Hours	Total # of Students
Therapist	105	1	140	1		
Recreation Therapist Degree	105	1	140	1		
Pharmacy	130	2				
Pharmacist	130	2				
Grand Total	28,193	175	32,894	202	38,909	262

The Medical Doctor Undergraduate program (MDUG) had a total of 5 distinct students, representing 9 placements and 98 days, arriving at BC Mental Health and Substance Use facilities from April 1, 2021 – March 31, 2022. See Table 30

for a breakdown by site and specialty. Please note that the total for the number of distinct students does not represent the sum of the data by site due to the same student having placements in multiple specialties and locations.

TABLE 30: MDUG Total # of Distinct Students, Placements and Requested Days by Site and Specialty - FY 2021-22

Site/Specialty	# of Distinct Students	# of Placements	Total # of Days
Forensic	5	9	98
Forensic Psychiatry	5	9	98
Grand Total	5	9	98

The Post Graduate Medical Education program (PGME) had a total of 5 distinct students, representing 15 placements and 513 days, arriving at BC Mental Health and Substance Use facilities from April 1, 2021 – March 31, 2022. See Table 31 for a breakdown by site and specialty. Please note that

the total for the number of distinct students does not represent the sum of the data by site due to the same student having placements in multiple specialties and locations.

TABLE 31: PGME Total # of Distinct Students, Placements and Requested Days by Site and Specialty - FY 2021-22

Site/Specialty	# of Distinct Students	# of Placements	Total # of Days
Forensic	4	11	364
Psychiatry	2	7	245
Forensic Psychiatry	2	4	119
BbyCtrMH	1	3	123
Psychiatry	1	3	123
RFHC	1	1	26
Infectious Disease - Adult	1	1	26
Grand Total	5	15	513

In FY 2021-22, BCMHSUS facilities declined a total of 112 placement requests representing 128 students and 29,764 hours. Requests are for individual and group placements which is why the number of students exceeds the number of

requests. Top reasons for these declines for all sites are shown in Table 32. The top discipline declined is nursing placements. See Appendix B for all PHSA declines by discipline, program, and reason for FY 2021-22.

TABLE 32: # of Students and Hours by Discipline, Site and Reasons for Placement Decline - FY 2021-22

			Total #
Discipline/Site/Detailed Decline Reason	Decline	Total #	of
	Reason	of	Student
	Total	Students	Hrs
Nursing	69	85	17,602
BbyCtrMH	17	26	3,933



Discipline/Site/Detailed Decline Reason	Decline Reason Total	Total # of Students	Total # of Student Hrs
Closure of beds, unit or program during placement period	6	12	1,056
No experienced/trained staff to precept	3	3	1,080
On-Site Hazard/Event	3	6	528
Clinical service(s) has changed	5	5	1,269
CHS	8	8	1,751
Exceptional circumstances (provide explanation)	1	1	360
No experienced/trained staff to precept	3	3	420
Clinical service(s) has changed	1	1	360
Number of requests exceed available staff or shift rotations	3	3	611
Forensic	26	26	7,667
No experienced/trained staff to precept	4	4	1,320
No Reply from Destination (RC users)	1	1	299
Number of requests exceed scheduling capacity	3	3	600
Number of requests exceeds physical capacity	10	10	3,648
Number of requests exceed available staff or shift rotations	8	8	1,800
MentHthAdc	5	5	735
Number of requests exceed scheduling capacity	1	1	240
Number of requests exceeds physical capacity	2	2	90
Request not suitable for area requested	1	1	45
No experienced/trained staff to precept > Other priorities assigned to staff (e.g.			
Training)	1	1	360
RFHC	13	20	3,516
Number of requests exceed available staff or shift rotations	13	20	3,516
Social Work	16	16	5,699
BbyCtrMH	2	2	900
No experienced/trained staff to precept	1	1	450
Number of requests exceeds physical capacity	1	1	450
CHS	2	2	728
Request not suitable for area requested	2	2	728
Forensic	7	7	2,345
No experienced/trained staff to precept	1	1	441
Request not suitable for area requested	1	1	350
No experienced/trained staff to precept > Due to Staff leave	1	1	350
No experienced/trained staff to precept > Unfilled position(s) within unit/program	2	2	406
Number of requests exceed available space, equipment or technology	2	2	798
MentHthAdc	3	3	928
Number of requests exceed scheduling capacity	2	2	900
No experienced/trained staff to precept > Other priorities assigned to staff (e.g.	_		
Training)	1	1	28
RFHC	2	2	798
Number of requests exceed available staff or shift rotations	2	2	798
Psychology	10	10	3,700
BbyCtrMH	1	1	500
Request not suitable for area requested	1	1	500
Forensic	7	7	2,600
Number of requests exceeds physical capacity	2	2	700
No experienced/trained staff to precept > No trained staff to precept	4	4	1,600
Number of requests exceed available staff or shift rotations	1	1	300



Discipline/Site/Detailed Decline Reason	Decline Reason Total	Total # of Students	Total # of Student Hrs
MentHthAdc	2	2	600
No Reply from Destination (RC users)	2	2	600
Administration	11	11	1,328
BbyCtrMH	4	4	448
No experienced/trained staff to precept	2	2	248
Number of requests exceed scheduling capacity	1	1	120
Request not suitable for area requested	1	1	80
CHS	7	7	880
Number of requests exceeds physical capacity	3	3	384
Request not suitable for area requested	3	3	368
Number of requests exceed available staff or shift rotations	1	1	128
Therapist	1	1	560
Forensic	1	1	560
Student not suitable for area requested	1	1	560
Other Health	3	3	450
Forensic	3	3	450
No experienced/trained staff to precept	3	3	450
Rehabilitation Sciences	2	2	425
Forensic	2	2	425
Number of requests exceed scheduling capacity	1	1	225
Number of requests exceed available staff or shift rotations	1	1	200
Grand Total	112	128	29,764

Table 33 shows the estimated cost of staff time by discipline for FY 2021-22. Excluded from this table is estimated cost related to medical students.

TABLE 33: Estimated Cost of Preceptor Time by Discipline, Sub-discipline and Encounter Type - FY 2021-22

Discipline	Sub-discipline	Group Cost	One to One	Total Cost
			Cost	
Nursing	Psychiatric Nursing Bacc - BScN/BN/RPN Psych	\$4,725	\$83,892	\$88,617
	Bacc Nursing - BScN/BSN/BN	\$32,410	\$49,767	\$82,177
	Psychiatric Nursing - Diploma	\$0	\$27,900	\$27,900
	Licensed Practical Nurse	\$0	\$6,733	\$6,733
	Registered Nurse	\$0	\$1,600	\$1,600
Psychology	Psychology (PHD)	\$0	\$24,667	\$24,667
	Psychology (Masters)	\$0	\$23,333	\$23,333
	Counselling Psychology	\$0	\$12,733	\$12,733
Social Work	Bachelor of Social Work	\$0	\$35,583	\$35,583
	Master of Social Work	\$0	\$24,383	\$24,383
Other Health	Masters of Public Health	\$0	\$16,927	\$16,927
	Community Health and Preventive Medicine	\$0	\$5,867	\$5,867
Therapist	Music Therapist	\$0	\$11,333	\$11,333
	Recreation Therapist Degree	\$0	\$11,200	\$11,200
Grand Total		\$37,135	\$386,163	\$423,298



Table 34 shows the distribution of student hours by educational institution and sub-discipline by fiscal year. Of the 26 educational institutions with an active placement in

FY 2021-22, the top three, Douglas College, UBC, and Kwantlen Polytechnic University, represent 51% of all student hours.

TABLE 34: Distribution of Student Placements by Educational Institution and Sub-discipline by Fiscal Year

		Tota	al Student Ho	ırs
Education Institution	Sub-discipline	FY 19-20	FY 20-21	FY 21-22
Douglas College		3,552	3,840	7,810
	Psychiatric Nursing Bacc - BScN/BN/RPN Psych	2,597	3,560	4,730
	Recreation Therapist Degree	910	280	840
	Bacc Nursing - BScN/BSN/BN			1,890
	Bachelor of Social Work			350
	Community Health Worker	45		
University of British Colur	nbia	8,682	7,334	7,613
	Bacc Nursing - BScN/BSN/BN	5,628	5,424	5,728
	Occupational Therapist	1,150	776	975
	Pharmacist	930		808
	Bachelor of Social Work	378	1,134	
	Counselling Psychology	500		64
	Nurse Practitioner	96		
	Masters of Public Health			38
Kwantlen Polytechnic Uni	versity	3,596	5,328	4,306
	Psychiatric Nursing Bacc - BScN/BN/RPN Psych	2,536	2,976	2,194
	Bacc Nursing - BScN/BSN/BN	964	2,160	2,016
	Registered Nurse	96	192	96
Langara College		3,600	2,160	2,880
	Bacc Nursing - BScN/BSN/BN	3,600	2,160	2,880
Adler University		448	700	2,100
	Psychology (Masters)	448	700	1,400
	Counselling Psychology			700
Simon Fraser University		415	415	1,892
	Psychology (PHD)		415	1,480
	Masters of Public Health	415		412
Stenberg College		1,080	2,700	1,674
3 0	Psychiatric Nursing - Diploma	1,080	2,700	1,674
Sprott-Shaw College				1,224
	Health Unit Coordinator/Nursing Unit Clerk			896
	Community Health and Preventive Medicine			200
	Medical Office Assistant			128
Thompson Rivers Univers		614	1,442	1,034
	Bacc Nursing - BScN/BSN/BN	614	1,046	614
	Bachelor of Social Work		·	420
	Registered Nurse		396	
Vancouver Community Co	·		450	863
	Rehabilitation Assistant		450	413
	Bacc Nursing - BScN/BSN/BN			450
Capilano University			940	850
	Music Therapist		940	850



		Tota	Total Student Hours			
Education Institution	Sub-discipline	FY 19-20	FY 20-21	FY 21-22		
Camosun College/Univers	sity of Victoria			846		
	Bacc Nursing - BScN/BSN/BN			846		
Wilfrid Laurier University				675		
	Master of Social Work			675		
University of Victoria		1,792	2,890	624		
	Bacc Nursing - BScN/BSN/BN	1,092	1,690	624		
	Bachelor of Social Work	700				
	Master of Social Work		450			
	Psychology (PHD)		400			
	Nurse Practitioner		350			
University of Calgary			300	525		
	Bachelor of Social Work			525		
	Counselling Psychology		300			
BCIT		600		450		
	Bacc Nursing - BScN/BSN/BN	600		450		
University of British Colur	nbia - Okanagan		256	450		
•	Master of Social Work		256	450		
Nicola Valley Institute of	Гесhnology	287	420	420		
•	Bachelor of Social Work	287	420	420		
University of Toronto			1,320	420		
	Masters of Public Health		1,120	420		
	Pharmacist		200			
University of the Fraser V	·	900	840	420		
	Bachelor of Social Work		840	420		
	Master of Social Work	900	3.0	.20		
Queens University	Waster of Social Work	800		400		
Queens oniversity	Masters of Public Health	800		400		
Athabasca University	Wasters of Fabric Health	500		380		
Actiabasea Offiversity	Bacc Nursing - BScN/BSN/BN			380		
Renison University Colleg	·			338		
Keriison Oniversity Coneg	Master of Social Work			338		
Okanagan College	Widster of Social Work	78	126	296		
Okaliagali College	Bacc Nursing - BScN/BSN/BN	78	126	72		
	Licensed Practical Nurse	76	120	224		
Vancouver Island Univers	·			240		
valicouver island onlivers	1			240		
College of New Caledonia	Community Health and Preventive Medicine	245	65	180		
College of New Caledonia	Licensed Practical Nurse	245				
University of Alberta	Licensed Practical Nurse	400	65 800	180		
University of Alberta	Masters of Dublic Health					
County Change Calliana	Masters of Public Health	400	800			
Sprott Shaw College	Hoolth Unit Coordinaton/Number Unit Clark		128			
Hali a sala a Chi. al	Health Unit Coordinator/Nursing Unit Clerk	0.65	128			
University of Northern Br		965	441			
V	Bachelor of Social Work	965	441			
Vancouver Career College		140				
	Social Services Worker Certificate	140				
Grand Total		28,193	32,894	38,909		

BC CENTRE FOR DISEASE CONTROL (BCCDC)



BUILD STUDENT EDUCATION CAPACITY

Placement Activity

In FY 2021-22, BCCDC provided 3,674 student hours, a decrease of 27% over FY 2020-21 (excluding medical students) of which 100% were one-to-one preceptorships

(supervised by a PHSA preceptor/employee). A breakdown of student hours and students by site, discipline, sub-discipline and fiscal year can be found in Table 35.

TABLE 35: Total # of Students and Hours by Site, Discipline and Sub-discipline by Fiscal Year

	FY 19-20		FY 20-21		FY 21-22	
Discipline/Sub-discipline	Total Student Hours	Total # of Students	Total Student Hours	Total # of Students	Total Student Hours	Total # of Students
BCCDC	2,791	13	5,058	13	3,674	16
Other Health	1,315	3	4,898	12	2,634	12
Masters of Public Health	1,315	3	4,898	12	2,634	12
Nursing	1,276	8				
Bacc Nursing - BScN/BSN/BN	1,276	8				
Management					840	2
Master of Health Administration					840	2
Food & Nutrition	200	2	160	1	200	2
Dietitian	200	2	160	1	200	2
Grand Total	2,791	13	5,058	13	3,674	16

The Medical Doctor Undergraduate program (MDUG) had a total of 5 distinct students, representing 8 placements and 105 days, arriving at BCCDC facilities from April 1, 2021 – March 31, 2022. See Table 36 for a breakdown by specialty

and site. Please note that the total for the number of distinct students does not represent the sum of the data by site due to the same student having placements in multiple specialties and locations.

TABLE 36: MDUG Total # of Distinct Students, Placements and Requested Days by Site and Specialty - FY 2021-22

Site/Specialty	# of Distinct Students	# of Placements	Total # of Days
BCCDC	5	8	105
Public Health	5	8	105
Grand Total	5	8	105



The Post Graduate Medical Education program (PGME) had a total of 22 distinct students, representing 34 placements and 865 days, arriving at BCCDC facilities from April 1, 2021 – March 31, 2022. See Table 37 for a breakdown by specialty

and site. Please note that the total for the number of distinct students does not represent the sum of the data by site due to the same student having placements in multiple specialties and locations.

TABLE 37: PGME Total # of Distinct Students, Placements and Requested Days by Site and Specialty – FY 2021-22

Site/Specialty	# of Distinct Students	# of Placements	Total # of Days
BCCDC	22	34	865
Pathology	12	16	399
Public Health	6	12	339
Infectious Disease	2	2	56
Family Medicine	2	2	29
Emergency	1	1	28
Respirology	1	1	14
Grand Total	22	34	865

In FY 2021-22, BCCDC declined a total of 4 placement requests representing 4 students and 920 hours. Top reasons for these declines for all sites are shown in Table 38.

See Appendix B for all PHSA declines by discipline, program and reason for FY 2021-22.

TABLE 38: # of Students and hours by Discipline, Site and Reasons for Placement Decline - FY 2021-22

Discipline/Detailed Decline Reason	Decline Reason Total	Total # of Students	Total # of Student Hrs
Other Health	2	2	598
Exceptional circumstances (provide explanation)	1	1	38
No Reply from Destination (RC users)	1	1	560
Health Information Management	2	2	322
No Reply from Destination (RC users)	1	1	42
Number of requests exceed available staff or shift rotations	1	1	280
Grand Total	4	4	920

Table 39 shows the estimated cost of staff time by discipline for FY 2021-22. Excluded from this table is estimated cost related to medical students.

TABLE 39: Estimated Cost of Preceptor Time by Discipline, Sub-discipline and Encounter Type - FY 2021-22

Discipline	Sub-discipline	Group Cost	One to One Cost	Total Cost
Other Health	Masters of Public Health	\$0	\$35,120	\$35,120
	Master of Health Administration	\$0	\$14,000	\$14,000
Food & Nutrition	Dietitian	\$0	\$3,333	\$3,333
Grand Total		\$0	\$52,453	\$52,453



Table 40 shows the distribution of student hours by educational institution and sub-discipline by fiscal year. Of the 6 educational institutions with an active placement in FY

2021-22, the top three, UBC, University of Guelph, and SFU, represent 68% of all student hours.

TABLE 40: Distribution of Student Placements by Educational Institution and Sub-discipline by Fiscal Year

Education Institution		Tot	Total Student Hours			
Education Institution	Sub-discipline	FY 19-20	FY 20-21	FY 21-22		
University of British Columbia		624	2,210	853		
	Masters of Public Health		2,050	653		
	Dietitian	200	160	200		
	Bacc Nursing - BScN/BSN/BN	424				
University of Guelph				840		
	Master of Health Administration			840		
Simon Fraser University		415	2,048	824		
	Masters of Public Health	415	2,048	824		
McMaster University			400	560		
	Masters of Public Health		400	560		
University of Toronto				560		
	Masters of Public Health			560		
McGill University				38		
	Masters of Public Health			38		
University of Western Ont	tario		400			
	Masters of Public Health		400			
BCIT		612				
	Bacc Nursing - BScN/BSN/BN	612				
University of Victoria		900				
	Masters of Public Health	900				
Vancouver Community Co	llege	240				
	Bacc Nursing - BScN/BSN/BN	240				
Grand Total		2,791	5,058	3,674		

BC EMERGENCY HEALTH SERVICES (BCEHS)



BUILD STUDENT FDUCATION CAPACITY

Placement Activity

In FY 2021-22, BCEHS provided 61,668 student hours, an increase of 78% over FY 2020-21 that were all one-to-one preceptorships (supervised by a PHSA preceptor/employee). Please note that the total for the number of distinct students

does not represent the sum of the data by region due to the same student having placements in more than one region. A breakdown of student hours and students by course and fiscal year can be found in Table 41.

TABLE 41: Total # of Students and Hours by Course and Fiscal Year

	FY 19	FY 19-20		FY 20-21		FY 21-22	
Discipline/Sub-discipline Region	Total Student Hours	Total # of Students	Total Student Hours	Total # of Students	Total Student Hours	Total # of Students	
Paramedic	58,586	351	34,653	244	61,668	439	
Primary Care Paramedic - on-car	43,165	313	27,913	226	55,476	403	
BCEHS – all regions	43,165	313	27,913	226			
LwrMainld					28,980	256	
Interior					12,672	124	
VanIsland					11,916	123	
Northern					1,908	24	
Advanced Care Paramedic - on-car	15,421	38	6,739	18	6,192	36	
BCEHS – all regions	15,421	38	6,739	18			
LwrMainId					3,564	27	
VanIsland					1,416	15	
Interior					1,212	19	
Grand Total	58,586	351	34,653	244	61,668	439	

Table 42 shows the estimated cost of staff time by discipline for FY 2021-22.

TABLE 42: Estimated Cost of Preceptor Time by Discipline, Sub-discipline and Encounter Type - FY 2021-22

			One to One	
Discipline	Sub-discipline	Group Cost	Cost	Total Cost
Paramedic	Primary Care Paramedic - on-car	\$0	\$2,219,040	\$2,219,040
	Advanced Care Paramedic - on-car	\$0	\$247,680	\$247,680
Grand Total		\$0	\$2,466,720	\$2,466,720



Table 43 shows the distribution of student hours by educational institution and sub-discipline by fiscal year. Of the 5 educational institutions with an active placement in

FY 2021-22, the top three, JIBC, Columbia, and AET, represent 99% of all student hours.

TABLE 43: Distribution of Student Placements by Educational Institution and Sub-discipline by Fiscal Year

Education Institution	Culti-Attachatta	Total Student Hours			
	Sub-discipline	FY 19-20	FY 20-21	FY 21-22	
Justice Institute of BC		52,481	29,294	45,336	
	Primary Care Paramedic - on-car	37,061	22,705	39,144	
	Advanced Care Paramedic - on-car	15,421	6,589	6,192	
Columbia Paramedic Acad	Columbia Paramedic Academy		3,543	12,228	
	Primary Care Paramedic - on-car	3,721	3,543	12,228	
AET Paramedic Academy		2,384	1,660	4,092	
	Primary Care Paramedic - on-car	2,384	1,660	4,092	
Other			5	12	
	Primary Care Paramedic - on-car		5	12	
Grand Total		58,586	34.503	61.668	

PHSA LAB, PHARMACY & MEDICAL IMAGING

BUILD STUDENT EDUCATION CAPACITY

Placement Activity

For the second year, PHSA is reporting placement activity for PHSA Lab, Pharmacy and Medical Imaging services (LPMI). This data is also reported above in each of the specific program sections. In FY 2021-22, PHSA's Lab, Pharmacy and

Medical Imaging provided 29,920 student hours (excluding medical students). A breakdown of student hours and students by service, sub-discipline, site and fiscal year can be found in Table 44.

TABLE 44: Total # of Students and Hours by Service, Sub-discipline, Site and Fiscal Year

	FY 19	9-20	FY 20	0-21	FY 21-22		
Program/Sub-discipline/Site	Total Student Hours	Total # of Students	Total Student Hours	Total # of Students	Total Student Hours	Total # of Students	
Lab Services	9,618	16	10,015	12	13,304	23	
Medical Laboratory Technologist	8,250	10	7,875	5	9,750	10	
ВССН	8,250	10	7,875	5	9,750	10	
Clinical Genetics Technologist	900	2	1,840	5	2,870	8	
BCC-Van	900	2	1,560	4	1,110	3	
ВССН			280	1	1,760	5	
Medical Laboratory Assistant	300	2	300	2	600	4	
BCC-Van	300	2	300	2	300	2	
ВССН					300	2	
Medical Transcriptionist	168	2			84	1	
BCW	168	2			84	1	
Medical Imaging	6,672	35	7,694	51	6,168	49	
Sonography Tech	2,359	13	1,881	11	2,450	13	
BCW	2,359	13	1,881	11	2,240	12	
ВССН					210	1	
Radiology Tech	3,038	6	3,653	14	1,958	14	
ВССН	3,038	6	3,653	14	1,958	14	
Nuclear Medicine Tech	1,200	15	2,000	25	1,760	22	
BCC-Van	880	11	1,200	15	1,120	14	
ВССН	320	4	800	10	480	6	
BCC-Vic					160	2	
Medical Radiation Technology	75	1					
ВССН	75	1					
MRI Technology/Technician			160	1			
ВССН			160	1			
Pharmacy	10,658	58	7,982	29	10,448	62	
Pharmacist	9,398	50	7,240	23	9,328	55	
ВССН	7,808	41	7,040	22	8,520	48	
Forensic	640	2			640	5	
BbyCtrMH	160	1	200	1	168	2	
BCW	340	2					
BCC-Kel	160	1					
BCC-Van	160	1					
MentHthAdc	130	2					
Pharmacy Technician	1,260	8	742	6	1,120	7	
ВССН	940	6	742	6	960	6	
BCC-Van	160	1					

PHSA Lab, Pharmacy & Medical Imaging

	FY 19-20		FY 20-21		FY 21-22	
Program/Sub-discipline/Site	Total Student Hours	Total # of Students	Total Student Hours	Total # of Students	Total Student Hours	Total # of Students
BCW	160	1				
BCC-Surrey					160	1
Grand Total	26,948	109	25,691	92	29,920	134

The Medical Doctor Undergraduate program (MDUG) had a total of 10 distinct students, representing 16 placements and 161 days, arriving at PHSA facilities from April 1, 2021 -March 31, 2022. See Table 45 for a breakdown by specialty and site. Please note that the total for the number of distinct students does not represent the sum of the data by site due to the same student having placements in multiple specialties and locations.

TABLE 45: MDUG Total # of Distinct Students, Placements and Requested Days by Site and Specialty - FY 2021-22

Site/Specialty	# of Distinct Students	# of Placements	Total # of Days
ВССН	8	13	133
Diagnostic Radiology	6	8	70
Pathology	2	5	63
BCC-Van	2	3	28
Diagnostic Radiology	2	3	28
Grand Total	10	16	161

The Post Graduate Medical Education program (PGME) had a total of 72 distinct students, representing 208 placements and 5,900 days, arriving at PHSA facilities from April 1, 2021 - March 31, 2022. See Table 46 for a breakdown by specialty and site. Please note that the total for the number of distinct students does not represent the sum of the data by site due to the same student having placements in multiple specialties and locations.

TABLE 46: PGME Total # of Distinct Students, Placements and Requested Days by Site and Specialty - FY 2021-22

Site/Specialty	# of Distinct Students	# of Placements	Total # of Days
BCC-Van	56	151	4,319
Pathology	30	89	2,601
Diagnostic Radiology	26	62	1,718
BCCH	16	28	812
Diagnostic Radiology	16	28	812
BCCDC	12	16	399
Pathology	12	16	399
BCW	11	13	370
Diagnostic Radiology	11	13	370
Grand Total	72	208	5,900

PHSA Lab, Pharmacy & Medical Imaging

In FY 2021-22, LPMI declined a total of 7 placement requests representing 7 students and 1,770 hours. Requests are for individual and group placements which is why the number of students may exceed the number of requests. Top reasons

for these declines for all sites are shown in Table 47. The top sub-discipline declined is Pharmacy Technicians. See Appendix B for all PHSA declines by discipline, program, and reason for FY 2021-22.

TABLE 47: # of Students and hours by Discipline, Site and Reasons Placement Decline - FY 2021-22

Sub-discipline/Site/Detailed Decline Reason	Decline Reason Total	Total # of Students	Total # of Student Hrs
Medical Laboratory Assistant	2	2	270
ВССН	1	1	120
Exceptional circumstances (provide explanation)	1	1	120
BCW	1	1	150
Alternate location identified by RA (new PR created)	1	1	150
Pharmacy Technician	3	3	500
ВССН	1	1	160
Number of requests exceed available staff or shift rotations	1	1	160
BCC-Surrey	1	1	160
Number of requests exceed scheduling capacity	1	1	160
BCW	1	1	180
Number of requests exceeds physical capacity	1	1	180
Sonography Tech	2	2	1,000
BCW	2	2	1,000
Number of requests exceed available staff or shift rotations	2	2	1,000
Grand Total	7	7	1,770

Table 48 shows the estimated cost of staff time by subdiscipline for FY 2021-22. Excluded from this table is estimated cost related to medical students.

TABLE 48: Estimated Cost of Preceptor Time by Discipline, Sub-discipline, and Encounter Type - FY 2020-21

			One to One	
Discipline	Sub-discipline	Group Cost	Cost	Total Cost
Technologist/Technician	Medical Laboratory Technologist	\$0	\$130,000	\$130,000
	Clinical Genetics Technologist	\$0	\$38,267	\$38,267
	Sonography Tech	\$0	\$32,667	\$32,667
	Radiology Tech	\$64	\$25,680	\$25,744
	Nuclear Medicine Tech	\$0	\$23,467	\$23,467
	Medical Laboratory Assistant	\$0	\$8,000	\$8,000
Pharmacy	Pharmacist	\$0	\$155,467	\$155,467
	Pharmacy Technician	\$0	\$18,667	\$18,667
Administration	Medical Transcriptionist	\$0	\$1,120	\$1,120
Grand Total		\$64	\$433,333	\$433,397

Table 49 shows the distribution of student hours by educational institution and sub-discipline by fiscal year. Of the 7 educational institutions with an active placement in FY 2021-22, the top three, BCIT, UBC, and VCC, represent 96% of all student hours.

TABLE 49: Distribution of Student Placements by Educational Institution and Sub-discipline by Fiscal Year

Education Institution Cub discipling		Total Student Hours		
Education Institution	Sub-discipline	FY 19-20	FY 20-21	FY 21-22
BCIT		15,747	17,409	18,756
	Medical Laboratory Technologist	8,250	7,875	9,750
	Radiology Tech	3,038	3,653	1,926
	Sonography Tech	2,359	1,881	2,450
	Clinical Genetics Technologist	900	1,840	2,870
	Nuclear Medicine Tech	1,200	2,000	1,760
	Magnetic Resonance Imaging (MRI) Technology/Te	chnician	160	
University of British Colu	ımbia	9,398	7,040	9,128
	Pharmacist	9,398	7,040	9,128
Vancouver Community C	College	768	522	844
	Medical Laboratory Assistant	300	300	600
	Pharmacy Technician	300	222	160
	Medical Transcriptionist	168		84
Stenberg College		800	520	800
	Pharmacy Technician	800	520	800
University of Toronto			200	200
	Pharmacist		200	200
CDI College		160		160
	Pharmacy Technician	160		160
Camosun College				32
	Radiology Tech			32
Confederate College		75		
	Medical Radiation Technology	75		
Grand Total		26,948	25,691	29,920

APPENDIX A – GLOSSARY

Definitions of Terms Used in the Re	eport
HSPnet	
HOURS	
Student Hours	Total number of placement hours for all students (groups and non-groups) for all confirmed placements (calculated as # of students x the number of placement hours requested).
Placement Hours	Total number of hours requested, per student/group for all confirmed placements.
PLACEMENT TYPE	
One-to-one	These placements include the following types of encounters:
(Supervision provided by PHSA preceptor)	Preceptor : These involve direct care and are supervised by an individual of the same discipline. An individual placement with an experienced practitioner in a collegial learning relationship; students may be assigned to one or more preceptors during the placement. A preceptor is an employee/contractor of the Receiving site; the educational program may also identify an instructor, facilitator, or liaison.
	Observation : A supervised placement involving student observation only, or "shadowing" a service provider.
	Project : Does not involve direct care, students function independently. An opportunity for one or more students to work on a project involving content, data, and/or materials that are furnished by the Receiving site. Supervision is provided by a Project Supervisor, who is an employee/contractor of the Receiving site; the educational program may also assign an instructor, facilitator, or liaison.
	Fieldwork : Individual: A placement that is focused on linking what is learned in class with what is seen, collected, and tested in the field. Supervision is provided by a field guide, who is an employee/contractor of the Receiving Site; the educational program may also identify a facilitator or liaison.
	Internship : A placement involving supervised practical experience, for a student or recent graduate. Supervision is provided by a preceptor or supervisor, who is an employee or contractor of the Receiving site; the educational program may also assign an instructor, facilitator, or liaison.
	Student Education : A generic description for placements in educational programs that prefer not to use another term like "Fieldwork" or "Preceptor".
	Independent Study: A placement that is organized by a learner directly, and not through an educational program. The learner may be a student or graduate. The placement does not normally involve direct patient care. Supervision is provided by an employee/contractor of the Receiving Site.
	Collaborative Learning Unit: A placement of students in groups on a unit where a Collaborative Learning Unit (CLU) program has been introduced (e.g., BC). Students are involved in direct patient care and have a high level of independence. All staff on the unit participate in the teaching-learning relationship with all students in the CLU group.

Definitions of Terms Used in the	Report
Group (Supervision provided by instructor from education institution)	Group: Instructor led, groups of two or more students in a placement location, under the clinical supervision of an instructor or faculty member who is assigned by the educational program. Alternate experiences: involves spending a portion of a placement in an alternate destination within the same receiving agency. An experience offered to students of an instructor-led Group, whereby some or all students from the "parent" group may rotate to another unit for one or more shifts. Supervision is provided by the
	instructor who is assigned by the educational program.
PLACEMENT STATUS	
Confirmed	Represents all accepted requests that are confirmed by the school and agency.
Declined	Represents all requests that were officially declined by the receiving agency. The reasons for decline are also captured for this placement status.
OTHER APPLICABLE HSPnet TER	MS
Discipline	A health sciences field of expertise such a Nursing or Medical Radiography,
Placing Agency	Typically, a health sciences educational institution that initiates a student placement but can be any organization that places a student (e.g., BCEHS).
Placement Destination	The physical or virtual location in which the student will complete their placement experience (e.g., 6 th floor surgical ward, 2B). A destination is considered "active" if a Destination Coordinator is actively managing the Inbox (accepting/declining).
Receiving Agency/Site	The agency (typically but not necessarily a health services organization) that receives a student placement request. The Receiving Agency represents the legal entity (health authority, private lab, etc.) as opposed to the placement destination or site.
Decline Reason Categories	Capacity: Closure of beds, unit, or program during placement period; No experienced/trained staff to precept; Number of requests exceeds physical capacity; Number of requests exceed scheduling capacity; On-Site Hazard/Event Suitability: Clinical service(s) has changed; Placement request error; Request not suitable for area requested; Student not suitable for area requested Other: Exceptional circumstances (provide explanation); No Affiliation Agreement in place; No Reply from Destination (RC users); No Reply from RA (for PC users)
GENERAL TERMS	
Students	Learners who are involved in a Student Education experience as part of their studies in an undergraduate, graduate, post-graduate (e.g., post-doctoral fellow) or post-professional (e.g., resident) education program in the health and human services professions. This may include students from non-clinical programs in health services support areas such as information management, human resources, communications and decision support.
Student Education	The component of an educational program in which students learn and practice in a community, clinical or simulated setting. It provides the experiential learning that helps students acquire the necessary skills, attitudes, and knowledge to practice effectively in their field. It may include direct contact with patients/clients and access to their personal health information.
Affiliation Agreement	A legal contract that defines the roles and responsibilities of a health authority and education institution in providing Student Education.

Definitions of Terms Used i	n the Report
Practice Setting	Inpatient: a student placement that takes place only in an inpatient care delivery setting. Outpatient/Ambulatory: a student placement that takes place only in an outpatient or ambulatory care delivery setting. Mixed (OP/Amb & Inpatient): a student placement that takes place partly in an inpatient setting and partly in outpatient/ambulatory care settings. Admin/Support Services: a student placement that takes place in a health authority administrative or support unit versus a clinical care delivery unit. Public/Pop Health: a student placement that takes place in a service unit focused on public or population health (e.g. epidemiology program at BCCDC). On Car/Plane: a student placement that takes place on a BC Ambulance or Air Ambulance
Fiscal Year	April 1, 2015 – March 31, 2016 April 1, 2016 – March 31, 2017 April 1, 2017 – March 31, 2018 April 1, 2018 – March 31, 2019 April 1, 2019 – March 31, 2020 April 1, 2020 – March 31, 2021 April 1, 2021 – March 31, 2022

APPENDIX B – NUMBER OF STUDENTS AND HOURS BY DISCIPLINE, **DECLINE CATEGORY AND SITE FY 2021-22**

Discipline/Decline Reason Category/Site	Decline	Total # of	Total # of
	Reason Total	Students	Student Hrs
Nursing	209	245	51,793
CAPACITY / SCHEDULING	147	179	36,075
BbyCtrMH	12	21	2,664
ВССН	51	67	11,654
BCC-Surrey	1	1	360
BCC-Van	3	3	862
BCC-Vic	7	7	1,867
BCW	22	22	5,361
CHS	6	6	1,031
Forensic	25	25	7,368
MentHthAdc	4	4	690
SunnyHill	3	3	702
RFHC	13	20	3,516
OTHER REASONS	27	31	7,365
ВССН	21	24	5,879
BCW	4	5	827
CHS	1	1	360
Forensic	1	1	299
REQUEST SUITABILITY	35	35	8,353
BbyCtrMH	5	5	1,269
BCCH	8	8	1,930
BCC-Kel	1	1	1,930
BCW	16	16	4,230
CHS	10		360
		1	
MentHthAdc	1	1	45
SunnyHill	3	3	339
Administration	62	62	7,680
CAPACITY / SCHEDULING	50	50	6,256
BbyCtrMH	3	3	368
BCC-Abbot	6	6	726
ВССН	6	6	752
BCC-Kel	1	1	120
BCC-Surrey	9	9	1,070
BCC-Van	12	12	1,572
BCW	9	9	1,136
CHS	4	4	512
OTHER REASONS	7	7	848
ВССН	5	5	640
BCW	1	1	80
SunnyHill	1	1	128
REQUEST SUITABILITY	5	5	576
BbyCtrMH	1	1	80
BCW	1	1	128
CHS	3	3	368

Discipline/Decline Reason Category/Site	Decline Reason Total	Total # of Students	Total # of Student Hrs
Social Work	25	25	9,839
CAPACITY / SCHEDULING	19	19	7,417
BbyCtrMH	2	2	900
ВССН	3	3	1,446
BCC-Van	1	1	450
BCW	1	1	450
Forensic	6	6	1,995
MentHthAdc	3	3	928
SunnyHill	1	1	450
RFHC	2	2	798
OTHER REASONS	2	2	924
ВССН	1	1	462
BCW	1	1	462
REQUEST SUITABILITY	4	4	1,498
BCW	1	1	420
CHS	2	2	728
Forensic	1	1	350
Psychology	22	22	8,300
CAPACITY / SCHEDULING	15	15	5,900
BCC-Abbot	2	2	600
ВССН	2	2	1,100
BCC-Van	3	3	1,100
BCW	1	1	500
Forensic	7	7	2,600
OTHER REASONS	5	5	1,500
ВССН	1	1	300
BCW	1	1	300
MentHthAdc	2	2	600
SunnyHill	1	1	300
REQUEST SUITABILITY	2	2	900
BbyCtrMH	1	1	500
BCCH	1	1	400
Other Health	5	5	1,048
CAPACITY / SCHEDULING	3	3	450
Forensic	3	3	450
OTHER REASONS	2	2	598
BCCDC	2	2	598
Technologist/Technician	4	4	1,270
CAPACITY / SCHEDULING	2	2	1,000
BCW	2	2	1,000
OTHER REASONS	2	2	270
ВССН	1	1	120
BCW	1	1	150
Rehabilitation Sciences	3	3	625
CAPACITY / SCHEDULING	3	3	625
Forensic	2	2	425
SunnyHill	1	1	200
Pharmacy	3	3	500
CAPACITY / SCHEDULING	3	3	500

Discipline/Decline Reason Category/Site	Decline Reason Total	Total # of Students	Total # of Student Hrs
ВССН	1	1	160
BCC-Surrey	1	1	160
BCW	1	1	180
Non-Health	2	2	16
REQUEST SUITABILITY	2	2	16
ВССН	2	2	16
Therapist	2	2	1,410
CAPACITY / SCHEDULING	1	1	850
BCC-Van	1	1	850
REQUEST SUITABILITY	1	1	560
Forensic	1	1	560
Medicine	2	2	132
CAPACITY / SCHEDULING	2	2	132
BCW	2	2	132
Health Information Management	2	2	322
CAPACITY / SCHEDULING	1	1	280
BCCDC	1	1	280
OTHER REASONS	1	1	42
BCCDC	1	1	42
Grand Total	341	377	82,935

APPENDIX C – EDUCATION INSTITUTIONS WITH AFFILIATION AGREEMENTS IN PLACE FY 2021-22

PUBLIC
Athabasca University
BC Institute of Technology
Bilkent University, Turkey
Brock University
Camosun College
Capilano University
College of New Caledonia
College of the North Atlantic
College of the Rockies
Concordia University
Dalhousie University
Department of National Defence
Douglas College
Emily Carr University of Art & Design
HealthCareCAN
Justice Institute of BC
Kwantlen Polytechnic University
Lakehead University
Langara College
McGill University
McMaster University
Michener Institute
Mount Royal University
Nicola Valley Institute of Technology
North Island College
Northern Alberta Institute of Technology
Okanagan College
Queens University
Royal Roads University
Ryerson University
Saskatchewan Polytechnic
Selkirk College
Simon Fraser University
Thompson Rivers University - Open Learning
UBC - University of British Columbia
University of Abertay, Scotland
University of Alberta
University of Barcelona

PUBLIC
University of Calgary
University of Guelph
University of Lethbridge
University of Manitoba
University of Northern BC
University of Porto
University of Saskatchewan
University of the Fraser Valley
University of Toronto
University of Victoria
University of Washington - School of Pharmacy
University of Waterloo
University of Western Ontario
University of Windsor
Vancouver Community College
Vancouver Island University
Vancouver School of Theology
Wilfred Laurier University
Yorkville University
Yorkville University PRIVATE
•
PRIVATE
PRIVATE Ashton College
PRIVATE Ashton College CDI College - Burnaby
PRIVATE Ashton College CDI College - Burnaby Centre for Distance Education
PRIVATE Ashton College CDI College - Burnaby Centre for Distance Education City University of Seattle
Ashton College CDI College - Burnaby Centre for Distance Education City University of Seattle LaunchLife International
PRIVATE Ashton College CDI College - Burnaby Centre for Distance Education City University of Seattle LaunchLife International NorQuest College
Ashton College CDI College - Burnaby Centre for Distance Education City University of Seattle LaunchLife International NorQuest College Northwestern University
Ashton College CDI College - Burnaby Centre for Distance Education City University of Seattle LaunchLife International NorQuest College Northwestern University Robertson College
Ashton College CDI College - Burnaby Centre for Distance Education City University of Seattle LaunchLife International NorQuest College Northwestern University Robertson College Sprott-Shaw College
Ashton College CDI College - Burnaby Centre for Distance Education City University of Seattle LaunchLife International NorQuest College Northwestern University Robertson College Sprott-Shaw College Stenberg College
Ashton College CDI College - Burnaby Centre for Distance Education City University of Seattle LaunchLife International NorQuest College Northwestern University Robertson College Sprott-Shaw College Stenberg College Trinity Western University
Ashton College CDI College - Burnaby Centre for Distance Education City University of Seattle LaunchLife International NorQuest College Northwestern University Robertson College Sprott-Shaw College Stenberg College Trinity Western University Vancouver Art Therapy Institute Vancouver Career College West Coast College of Health Care
Ashton College CDI College - Burnaby Centre for Distance Education City University of Seattle LaunchLife International NorQuest College Northwestern University Robertson College Sprott-Shaw College Stenberg College Trinity Western University Vancouver Art Therapy Institute Vancouver Career College

APPENDIX D – TOTAL STUDENT HOURS BY EDUCATION INSTITUTION, DISCIPLINE AND SUB-DISCIPLINE BY FISCAL YEAR

	Discipline/Sub-discipline	Tota	Total Student Hours		
Education Institution		FY 19-20	FY 20-21	FY 21-22	
BCIT		67,329	57,646	75,262	
	Nursing	31,189	23,272	34,188	
	Post-RN Specialty	17,824	13,276	15,329	
	Bacc Nursing - BScN/BSN/BN	13,365	9,996	18,859	
	Therapist	18,435	15,668	19,268	
	Radiation Therapist	18,435	15,668	19,268	
	Technologist/Technician	16,205	17,649	19,461	
	Medical Laboratory Technologist	8,250	7,875	9,750	
	Radiology Tech	3,046	3,653	1,926	
	Sonography Tech	2,359	1,881	2,450	
	Clinical Genetics Technologist	900	1,840	2,870	
	Nuclear Medicine Tech	1,200	2,000	1,760	
	Perfusionist	450	240	225	
	Electroencephalograph Technologist			480	
	Magnetic Resonance Imaging (MRI) Technology/Tec	chnician	160		
	Administration	800	1,058	1,120	
	Medical Office Assistant	800	560	1,120	
	Human Resources Management		450		
	Communications		48		
	Other Health	700		525	
	Biomedical Engineer	700		525	
	Non-Health			700	
	Other Non Health Disciplines			700	
University of British Colu	mbia	45,519	39,573	51,366	
	Nursing	21,160	17,428	23,402	
	Bacc Nursing - BScN/BSN/BN	19,871	16,488	21,988	
	Nurse Practitioner	1,229	868	1,034	
	Nursing - Masters	60	72	380	
	Pharmacy	9,398	7,040	9,128	
	Pharmacist	9,398	7,040	9,128	
	Rehabilitation Sciences	7,363	6,140	4,770	
	Occupational Therapist	3,889	3,908	3,158	
	Physiotherapist	2,552	1,476	1,296	
	Speech & Language Pathologist/Communications	706	540	317	
	Audiologist	216	216		
	Social Work	2,628	2,822	3,600	
	Master of Social Work	2,250	1,688	3,600	
	Bachelor of Social Work	378	1,134		
	Food & Nutrition	2,680	2,976	3,096	
	Dietitian	2,680	2,976	3,096	
	Other Health	570	2,090	4,886	
	Master of Science in Medical Genetics			4,116	
	Masters of Public Health	480	2,090	770	
	Various - Multidisciplinary/Interdisciplinary	90			
	Psychology	1,600	1,000	80	

Education to the st	Plantalian (Caladiantalian	Total Student Hours		
Education Institution	Discipline/Sub-discipline	FY 19-20	FY 20-21	FY 21-22
	Counselling Psychology	1,600		64
	Psychology (PHD)		1,000	16
	Medicine			1,520
	Midwifery			1,520
	Dental Medicine		8	884
	Doctor of Dental Medicine		8	684
	General Practice Residency			200
	Administration	120	70	
	Master of Library and Information Services	120		
	Policy and Planning		70	
Justice Institute of BC		52,705	29,558	45,456
	Paramedic	52,705	29,558	45,456
	Primary Care Paramedic - on-car	37,061	22,705	39,144
	Advanced Care Paramedic - on-car	15,421	6,589	6,192
	Paramedic-Advanced/Critical Care	224	264	120
Thompson Rivers Univers		11,014	20,062	22,214
The market of the control of the con	Therapist	9,800	18,620	20,580
	Respiratory Therapist	9,800	18,620	20,580
	Nursing	1,214	1,442	1,214
	Bacc Nursing - BScN/BSN/BN	614	1,046	614
	Registered Nurse	600	396	600
	Social Work	000	350	420
	Bachelor of Social Work			420
Douglas Collogo	Bachelol of Social Work	12 502	14 622	
Douglas College	Number	13,582	14,622	17,579
	Nursing PSeN/PSN/PN	11,880	13,782	14,749
	Bacc Nursing - BScN/BSN/BN	7,836 4,044	9,142	8,939
	Psychiatric Nursing Bacc - BScN/BN/RPN Psych		4,640	5,810
	Therapist Page 14 Page	985	840	1,400
	Recreation Therapist Degree	985	840	1,400
	Health Information Management	672		1,080
	Health Information Management	672		1,080
	Social Work			350
	Bachelor of Social Work			350
	Other Health	45		
	Community Health Worker	45		
Langara College		21,754	11,910	17,526
	Nursing	21,268	11,910	17,526
	Bacc Nursing - BScN/BSN/BN	21,268	11,910	17,526
	Other Health	486		
	Therapeutic Touch Practitioner	486		
Kwantlen Polytechnic Un		12,504	16,895	14,484
	Nursing	12,504	16,895	14,484
	Bacc Nursing - BScN/BSN/BN	8,512	11,999	12,002
	Psychiatric Nursing Bacc - BScN/BN/RPN Psych	3,800	4,704	2,386
	Registered Nurse	192	192	96
Columbia Paramedic Aca	demy		2,532	11,544
	Paramedic		2,532	11,544
	Primary Care Paramedic - on-car		2,532	11,544
Vancouver Community C		4,669	7,969	11,440

e		Tota	Total Student Hours		
Education Institution	Discipline/Sub-discipline	FY 19-20	FY 20-21	FY 21-22	
	Nursing	2,016	3,576	6,156	
	Bacc Nursing - BScN/BSN/BN	2,016	3,576	6,156	
	Technologist/Technician	300	2,696	3,788	
	Sterile Processing Technician		2,396	3,188	
	Medical Laboratory Assistant	300	300	600	
	Administration	1,828	800	924	
	Health Unit Coordinator/Nursing Unit Clerk		800	840	
	Medical Transcriptionist	168		84	
	Rehabilitation Sciences	225	675	413	
	Rehabilitation Assistant	225	675	413	
	Pharmacy	300	222	160	
	Pharmacy Technician	300	222	160	
Simon Fraser University		6,460	6,059	6,840	
	Other Health	5,860	5,344	4,120	
	Masters of Public Health	5,860	5,344	4,120	
	Psychology	600	715	2,720	
	Psychology (PHD)		415	2,720	
	Psychology (Masters)	600	300		
AET Paramedic Academy		2,384	1,660	4,092	
	Paramedic	2,384	1,660	4,092	
	Primary Care Paramedic - on-car	2,384	1,660	4,092	
Stenberg College		2,923	3,460	3,674	
	Nursing	1,080	2,700	1,674	
	Psychiatric Nursing - Diploma	1,080	2,700	1,674	
	Administration	1,043	240	1,200	
	Health Unit Coordinator/Nursing Unit Clerk	683	240	1,200	
Clerical - General		360			
	Pharmacy	800	520	800	
Pharmacy Technician		800	520	800	
Trinity Western University	/	2,352	3,700	3,456	
	Nursing	2,352	3,600	3,456	
	Bacc Nursing - BScN/BSN/BN	2,352	3,600	3,456	
	Other Health		100		
	Counselling - Other		100		
University of the Fraser Va	·	2,550	1,140	3,296	
	Social Work	2,550	840	2,090	
	Child and Youth Care Worker	1,200		1,220	
	Master of Social Work	1,350		450	
	Bachelor of Social Work		840	420	
	Nursing			1,056	
	Bacc Nursing - BScN/BSN/BN			1,056	
	Administration		300	150	
Health Unit Coordinator/Nursing Unit Clerk			300	150	
University of Victoria	University of Victoria		4,309	3,112	
	Nursing	2,395	3,059	2,762	
	Nurse Practitioner	1,095	1,265	1,930	
	Bacc Nursing - BScN/BSN/BN	1,092	1,690	624	
	Nursing - Masters	208	104	208	
	Social Work	1,500	450	350	

-1	5	Tota	Total Student Hours		
Education Institution	Discipline/Sub-discipline	FY 19-20	FY 20-21	FY 21-22	
	Bachelor of Social Work	1,050		350	
	Master of Social Work	450	450		
	Psychology	300	800		
	Psychology (PHD)		800		
	Counselling Psychology	300			
	Other Health	900			
	Masters of Public Health	900			
Sprott-Shaw College				3,016	
	Administration			2,816	
	Health Unit Coordinator/Nursing Unit Clerk			2,304	
	Medical Office Assistant			512	
	Other Health			200	
	Community Health and Preventive Medicine			200	
Adler University		448	700	2,100	
	Psychology	448	700	2,100	
	Psychology (Masters)	448	700	1,400	
	Counselling Psychology			700	
Capilano University		1,010	2,008	1,700	
	Therapist	850	1,790	1,700	
	Music Therapist	850	1,790	1,700	
	Rehabilitation Sciences	160	218		
	Rehabilitation Assistant	160	218		
Wilfrid Laurier University		462	338	1,625	
	Social Work	462	338	1,625	
	Master of Social Work	462	338	1,625	
University of Toronto			1,920	1,480	
	Other Health		1,120	980	
	Masters of Public Health		1,120	980	
	Nursing		600	300	
	Nurse Practitioner		600	300	
	Pharmacy		200	200	
	Pharmacist		200	200	
Renison University College	ge			1,262	
	Social Work			1,262	
	Master of Social Work			1,262	
Camosun College/Univer	sity of Victoria		540	1,230	
	Nursing		540	1,230	
	Bacc Nursing - BScN/BSN/BN		540	1,230	
University of Windsor				1,220	
	Psychology			800	
	Clinical Psychology			800	
	Social Work			420	
	Master of Social Work			420	
McMaster University		360	400	920	
	Other Health		400	920	
	Masters of Public Health		400	560	
	Child Life Specialist			360	
	Social Work	360			
	Child and Youth Care Worker	360			

	S	Tota	Total Student Hours		
Education Institution	Discipline/Sub-discipline	FY 19-20	FY 20-21	FY 21-22	
University of British Columbia - Okanagan		900	1,606	900	
	Social Work	900	1,606	900	
	Master of Social Work	900	1,606	900	
University of Guelph				840	
	Management			840	
	Master of Health Administration			840	
Queens University		800		800	
	Other Health	800		400	
	Masters of Public Health	800		400	
	Nursing			400	
	Bacc Nursing - BScN/BSN/BN			400	
Okanagan College		258	126	756	
	Rehabilitation Sciences	180		360	
	Rehabilitation Assistant	180		360	
	Nursing	78	126	296	
	Bacc Nursing - BScN/BSN/BN	78	126	72	
	Licensed Practical Nurse			224	
	Administration			100	
	Health Unit Coordinator/Nursing Unit Clerk			100	
Heartsafe EMS	, ,	3,721	1,011	684	
	Paramedic	3,721	1,011	684	
	Primary Care Paramedic - on-car	3,721	1,011	684	
City University of Seattle		300	_,=	600	
	Psychology	300		600	
	Counselling Psychology	300		600	
Athabasca University		70	630	530	
	Nursing	70	630	530	
	Bacc Nursing - BScN/BSN/BN		380	380	
	Nurse Practitioner	70	250	150	
University of Calgary			300	525	
	Social Work			525	
	Bachelor of Social Work			525	
	Psychology		300	525	
	Counselling Psychology		300		
Nicola Valley Institute of		287	420	420	
, , , , , , , , , , , , , , , , , , , ,	Social Work	287	420	420	
	Bachelor of Social Work	287	420	420	
University of Alberta		400	800	400	
	Other Health	400	800	400	
	Masters of Public Health	400	800	400	
Lakehead University	IVIUSTEI S ST T USING T LEUREN	.00	300	400	
zakeneda omversity	Other Health			400	
	Masters of Public Health			400	
College of New Caledonia	·	245	65	323	
Silege of New Calcadilla	Nursing	245	65	180	
	Licensed Practical Nurse	245	65	180	
	Administration	243	0.5	143	
	Health Unit Coordinator/Nursing Unit Clerk			143	
Vancouver Art Therapy In	·	200	150	300	
valicouver Art Therapy in	Stitute	200	150	300	

Therapist 200 150 300 300 Art Therapist 200 150 300 300 Art Therapist 200 150 30			Tot	Total Student Hours		
Art Therapist 200 150 300 Ashton College	Education Institution	Discipline/Sub-discipline	FY 19-20	FY 20-21	FY 21-22	
Aktion College Administration 270 Health Unit Coordinator/Nursing Unit Clerk 270 Sprott Shaw College 128 256 Administration 128 256 Health Unit Coordinator/Nursing Unit Clerk 128 256 Vancouver Island University 240 240 Chief Health 240 240 CDI College 160 160 160 Pharmacy 160 160 160 Pharmacy 160 160 160 Robertson College 160 160 160 Non-Health 160 160 160 Vancouver Career College 140 140 140 Social Work 140 140 140 Administration 140 140 140 College of the North Atlantic 120 Rehabilitation Sciences 120 120 Rehabilitation Sciences 120 120 120 120 120 Saskatchewan Polytechnic 73 120		Therapist	200	150	300	
Administration Health Unit Coordinator/Nursing Unit Clerk 128 256 Administration 128 256 Health Unit Coordinator/Nursing Unit Clerk 128 256 Health Unit Coordinator/Nursing Unit Clerk 128 256 Vancouver Island University 240 Other Health 240 240 Community Health and Preventive Medicine 240 Community Health and Preventive Medicine 160 160 Pharmacy 160 160 160 Pharmacy 160 160 160 Pharmacy Technician 160 160 160 Robertson College 140 140 140 Other Non-Health Disciplines 140 140 Administration 140 140 140 Administration 140 140 140 College of the North Atlantit 120 120 Rehabilitation Sciences 120 120 Rehabilitation Sciences 120 120 Rehabilitation Sciences 120 120 Other Non-Health Disciplines 100 100 Other Non-Health 100 100 100 100 100 Other Non-Health 100		Art Therapist	200	150	300	
Health Unit Coordinator/Nursing Unit Clerk	Ashton College				270	
Sprott Shaw College Administration 128 256 Administration 128 256 Vancouver Island University 220 Other Health 240 CDI College 160 160 Pharmacy 160 160 Pharmacy Technician 160 160 Robertson College 140 160 Non-Health 160 160 Vancouver Career College 140 140 Medical Office Assistant 140		Administration			270	
Administration		Health Unit Coordinator/Nursing Unit Clerk			270	
Health Unit Coordinator/Nursing Unit Clerk	Sprott Shaw College			128	256	
Vancouver Island University		Administration		128	256	
Other Health Community Health and Preventive Medicine 240		Health Unit Coordinator/Nursing Unit Clerk		128	256	
Community Health and Preventive Medicine 160	Vancouver Island Univers	ity			240	
CDI College		Other Health			240	
Pharmacy		Community Health and Preventive Medicine			240	
Pharmacy Technician 160	CDI College		160		160	
Robertson College Non-Health Other Non Health Disciplines 160 Vancouver Career College 140 140 Social Work 140 140 Administration 140 140 Medical Office Assistant 140 140 College of the North Atlantic 120 140 Rehabilitation Sciences 120 120 Rehabilitation Assistant 120 120 Nor-Quest College 100 100 Non-Health 100 100 Saskatchewan Polytechnic 73 100 Other 73 100 Health Information Management 73 160 Langara College 60 60 McGill University 400 38 Nursing 400 38 Bacc Nursing - BScN/BSN/BN 400 38 Masters of Public Health 38 Camosun College 500 32 Administration 500 32 Radiology Tech 500 32		Pharmacy	160		160	
Non-Health 160		Pharmacy Technician	160		160	
Vancouver Career College 140 140 Social Work 140 140 Social Services Worker Certificate 140 140 Administration 140 140 Medical Office Assistant 140 140 College of the North Atlantic 120 120 Rehabilitation Sciences 120 120 Rehabilitation Assistant 100 100 NorQuest College 100 100 Non-Health 100 100 Amonth Health Disciplines 100 100 Sakatchewan Polytechnic 73 100 Alealth Information Management 73 100 Langara College 60 60 Administration 60 60 McGill University 400 38 Nursing 400 38 Nursing 400 38 Amasters of Public Health 38 Camosun College 500 32 Administration 500 32	Robertson College				160	
Vancouver Career College 140 140 Social Work 140 140 Social Services Worker Certificate 140 140 Administration 140 140 Medical Office Assistant 140 140 College of the North Atlantic 120 120 Rehabilitation Sciences 120 120 Rehabilitation Assistant 120 100 Nor-Quest College 100 100 Nor-Health 100 100 Other Non Health Disciplines 100 100 Saskatchewan Polytechnic 73 100 Health Information Management 73 73 Langara College 60 60 Administration 60 60 McGill University 400 38 Nursing 400 38 Masca Nursing - BScN/BSN/BN 400 38 Camosun College 500 32 Administration 500 32 Health Unit Coordinator/Nursing Unit Clerk		Non-Health			160	
Social Work 140 Social Services Worker Certificate 140 Administration 140 Medical Office Assistant 140 College of the North Atlantic 120 Rehabilitation Sciences 120 Rehabilitation Assistant 120 NorQuest College 100 Non-Health 100 Other Non Health Disciplines 100 Sakatchewan Polytechnic 73 Health Information Management 73 Langara College 60 Administration 60 Library and Information Technology 60 McGill University 400 38 Nursing 400 38 Nursing - BScN/BSN/BN 400 38 Administration 500 32 Camosun College 500 32 Administration 500 32 Health Unit Coordinator/Nursing Unit Clerk 500 Technologist/Technician 32 Radiology Tech 5 12 Prim		Other Non Health Disciplines			160	
Social Services Worker Certificate	Vancouver Career College	2	140		140	
Administration 140 Medical Office Assistant 140 College of the North Atlantic 120 Rehabilitation Sciences 120 Rehabilitation Assistant 120 NorQuest College 100 Non-Health 100 Other Non Health Disciplines 100 Saskatchewan Polytechnic 73 Health Information Management 73 Langara College 60 Administration 60 Library and Information Technology 60 McGill University 400 Bacc Nursing - BScN/BSN/BN 400 Bacc Nursing - BScN/BSN/BN 400 Bacc Nursing - BScN/BSN/BN 400 Other Health 38 Masters of Public Health 38 Camosun College 500 Administration 500 Health Unit Coordinator/Nursing Unit Clerk 500 Technologist/Technician 32 Radiology Tech 32 Holland College 5 12 Paramedic 5 12 Primary Care Paramedic - on-car		Social Work	140			
Medical Office Assistant 140 College of the North Atlantic 120 Rehabilitation Sciences 120 Rehabilitation Assistant 120 NorQuest College 100 Non-Health 100 Other Non Health Disciplines 100 Saskatchewan Polytechnic 73 Other 73 Health Information Management 73 Langara College 60 Administration 60 Library and Information Technology 60 McGill University 400 Nursing 400 Bacc Nursing - BScN/BSN/BN 400 Bacc Nursing - BScN/BSN/BN 400 Other Health 38 Masters of Public Health 38 Camosun College 500 Administration 500 Health Unit Coordinator/Nursing Unit Clerk 500 Technologist/Technician 32 Radiology Tech 5 Holland College 5 12 Primary Care Paramedic - on-car 5		Social Services Worker Certificate	140			
College of the North Atlantic 120 Rehabilitation Sciences 120 Rehabilitation Assistant 120 NorQuest College 100 Non-Health 100 Other Non Health Disciplines 100 Saskatchewan Polytechnic 73 Other 73 Health Information Management 73 Langara College 60 Administration 60 Library and Information Technology 60 McGill University 400 38 Nursing 400 38 Austers of Public Health 38 38 Camosun College 500 32 Administration 500 32 Administration 500 32 Administration 500 32 Realiology Tech 50 32 Holland College 5 12 Paramedic 5 12 Confederate College 75 12		Administration			140	
Rehabilitation Sciences 120 Rehabilitation Assistant 120 NorQuest College 100 Non-Health 100 Other 100 Saskatchewan Polytechnic 73 Other 73 Health Information Management 73 Langara College 60 Administration 60 Library and Information Technology 60 McGill University 400 Bacc Nursing - BScN/BSN/BN 400 Bacc Nursing - BScN/BSN/BN 400 Other Health 38 Masters of Public Health 38 Camosun College 500 Administration 500 Health Unit Coordinator/Nursing Unit Clerk 500 Technologist/Technician 32 Radiology Tech 5 Holland College 5 12 Primary Care Paramedic - on-car 5 12 Confederate College 75 12		Medical Office Assistant			140	
Rehabilitation Sciences 120 Rehabilitation Assistant 120 NorQuest College 100 Non-Health 100 Other 100 Saskatchewan Polytechnic 73 Other 73 Health Information Management 73 Langara College 60 Administration 60 Library and Information Technology 60 McGill University 400 Bacc Nursing - BScN/BSN/BN 400 Bacc Nursing - BScN/BSN/BN 400 Other Health 38 Masters of Public Health 38 Camosun College 500 Administration 500 Health Unit Coordinator/Nursing Unit Clerk 500 Technologist/Technician 32 Radiology Tech 5 Holland College 5 12 Primary Care Paramedic - on-car 5 12 Confederate College 75 12	College of the North Atla	ntic			120	
NorQuest College 100 Non-Health 100 Other Non Health Disciplines 100 Saskatchewan Polytechnic 73 Other 73 Health Information Management 73 Langara College 60 Administration 60 Library and Information Technology 400 McGill University 400 Bacc Nursing - BScN/BSN/BN 400 Bacc Nursing - BScN/BSN/BN 400 Other Health 38 Camosun College 500 Administration 500 Health Unit Coordinator/Nursing Unit Clerk 500 Technologist/Technician 32 Radiology Tech 32 Holland College 5 12 Paramedic 5 12 Primary Care Paramedic - on-car 5 12 Confederate College 75 12					120	
Non-Health 100 Other Non Health Disciplines 100 Saskatchewan Polytechnic 73 Other 73 Health Information Management 73 Langara College 60 Administration 60 Library and Information Technology 400 McGill University 400 Bacc Nursing - BScN/BSN/BN 400 Bacc Nursing - BScN/BSN/BN 400 Other Health 38 Camosun College 500 Administration 500 Health Unit Coordinator/Nursing Unit Clerk 500 Technologist/Technician 32 Radiology Tech 5 Paramedic 5 12 Paramedic 5 12 Confederate College 75 12		Rehabilitation Assistant			120	
Non-Health 100 Other Non Health Disciplines 100 Saskatchewan Polytechnic 73 Other 73 Health Information Management 73 Langara College 60 Administration 60 Library and Information Technology 400 McGill University 400 Bacc Nursing - BScN/BSN/BN 400 Bacc Nursing - BScN/BSN/BN 400 Other Health 38 Camosun College 500 Administration 500 Health Unit Coordinator/Nursing Unit Clerk 500 Technologist/Technician 32 Radiology Tech 5 Paramedic 5 12 Paramedic 5 12 Confederate College 75 12	NorQuest College					
Saskatchewan Polytechnic 73 Other 73 Health Information Management 73 Langara College 60 Administration 60 Library and Information Technology 400 McGill University 400 Bacc Nursing 400 Bacc Nursing - BScN/BSN/BN 400 Other Health 38 Masters of Public Health 38 Camosun College 500 32 Administration 500 Health Unit Coordinator/Nursing Unit Clerk 500 Technologist/Technician 32 Radiology Tech 32 Holland College 5 12 Paramedic 5 12 Primary Care Paramedic - on-car 5 12 Confederate College 75 12		Non-Health			100	
Saskatchewan Polytechnic 73 Other 73 Health Information Management 73 Langara College 60 Administration 60 Library and Information Technology 400 McGill University 400 Bacc Nursing 400 Bacc Nursing - BScN/BSN/BN 400 Other Health 38 Masters of Public Health 38 Camosun College 500 32 Administration 500 Health Unit Coordinator/Nursing Unit Clerk 500 Technologist/Technician 32 Radiology Tech 32 Holland College 5 12 Paramedic 5 12 Primary Care Paramedic - on-car 5 12 Confederate College 75 12		Other Non Health Disciplines			100	
Other 73 Health Information Management 73 Langara College 60 Administration 60 Library and Information Technology 60 McGill University 400 38 Nursing 400 400 Bacc Nursing - BScN/BSN/BN 400 400 Other Health 38 38 Camosun College 500 32 Administration 500 32 Health Unit Coordinator/Nursing Unit Clerk 500 Technologist/Technician 32 Radiology Tech 32 Holland College 5 12 Paramedic 5 12 Primary Care Paramedic - on-car 5 12 Confederate College 75 10	Saskatchewan Polytechni	· · · · · · · · · · · · · · · · · · ·			73	
Langara College 60 Administration 60 Library and Information Technology 60 McGill University 400 38 Nursing 400 Bacc Nursing - BScN/BSN/BN 400 Other Health 38 Masters of Public Health 38 Camosun College 500 Administration 500 Health Unit Coordinator/Nursing Unit Clerk 500 Technologist/Technician 32 Radiology Tech 32 Holland College 5 12 Paramedic 5 12 Confederate College 75 12	,				73	
Langara College 60 Administration 60 Library and Information Technology 60 McGill University 400 38 Nursing 400 Bacc Nursing - BScN/BSN/BN 400 Other Health 38 Masters of Public Health 38 Camosun College 500 Administration 500 Health Unit Coordinator/Nursing Unit Clerk 500 Technologist/Technician 32 Radiology Tech 32 Holland College 5 12 Paramedic 5 12 Confederate College 75 12						
Administration 60 Library and Information Technology 60 McGill University 400 38 Nursing 400 400 Bacc Nursing - BScN/BSN/BN 400 400 Other Health 38 38 Masters of Public Health 500 32 Administration 500 500 Health Unit Coordinator/Nursing Unit Clerk 500 500 Technologist/Technician 32 32 Radiology Tech 32 32 Holland College 5 12 Paramedic 5 12 Primary Care Paramedic - on-car 5 12 Confederate College 75 12	Langara College					
Library and Information Technology 60 McGill University 400 38 Nursing 400 400 Bacc Nursing - BScN/BSN/BN 400 38 Other Health 38 38 Camosun College 500 32 Administration 500 500 Health Unit Coordinator/Nursing Unit Clerk 500 Technologist/Technician 32 Radiology Tech 32 Holland College 5 12 Paramedic 5 12 Primary Care Paramedic - on-car 5 12 Confederate College 75	0	Administration				
McGill University 400 38 Nursing 400 400 Bacc Nursing - BScN/BSN/BN 400 38 Other Health 38 38 Camosun College 500 32 Administration 500 32 Health Unit Coordinator/Nursing Unit Clerk 500 500 Technologist/Technician 32 32 Radiology Tech 32 32 Holland College 5 12 Paramedic 5 12 Confederate College 75 12					60	
Nursing 400 Bacc Nursing - BScN/BSN/BN 400 Other Health 38 Masters of Public Health 38 Camosun College 500 32 Administration 500 Health Unit Coordinator/Nursing Unit Clerk 500 Technologist/Technician 32 Radiology Tech 32 Holland College 5 12 Paramedic 5 12 Primary Care Paramedic - on-car 5 12 Confederate College 75 12	McGill University		400			
Bacc Nursing - BScN/BSN/BN 400 Other Health 38 Masters of Public Health 38 Camosun College 500 32 Administration 500 Health Unit Coordinator/Nursing Unit Clerk 500 Technologist/Technician 32 Radiology Tech 32 Holland College 5 12 Paramedic 5 12 Primary Care Paramedic - on-car 5 12 Confederate College 75 12	,	Nursing				
Other Health38Masters of Public Health38Camosun College50032Administration500Health Unit Coordinator/Nursing Unit Clerk500Technologist/Technician32Radiology Tech32Holland College512Paramedic512Primary Care Paramedic - on-car512Confederate College75						
Masters of Public Health 38 Camosun College 500 32 Administration 500 500 Health Unit Coordinator/Nursing Unit Clerk 500 32 Technologist/Technician 32 Radiology Tech 32 Holland College 5 12 Paramedic 5 12 Primary Care Paramedic - on-car 5 12 Confederate College 75					38	
Camosun College 500 32 Administration 500 Health Unit Coordinator/Nursing Unit Clerk 500 Technologist/Technician 32 Radiology Tech 32 Holland College 5 12 Paramedic 5 12 Primary Care Paramedic - on-car 5 12 Confederate College 75 12						
Administration 500 Health Unit Coordinator/Nursing Unit Clerk 500 Technologist/Technician 32 Radiology Tech 32 Holland College 5 12 Paramedic 5 12 Primary Care Paramedic - on-car 5 12 Confederate College 75 12	Camosun College			500		
Health Unit Coordinator/Nursing Unit Clerk 500 Technologist/Technician 32 Radiology Tech 32 Holland College 5 12 Paramedic 5 12 Primary Care Paramedic - on-car 5 12 Confederate College 75		Administration				
Technologist/Technician 32 Radiology Tech 32 Holland College 5 12 Paramedic 5 12 Primary Care Paramedic - on-car 5 12 Confederate College 75 12						
Radiology Tech 32 Holland College 5 12 Paramedic 5 12 Primary Care Paramedic - on-car 5 12 Confederate College 75 12				300	32	
Holland College Paramedic Primary Care Paramedic - on-car Confederate College 5 12 Confederate College 75		-				
Paramedic 5 12 Primary Care Paramedic - on-car 5 12 Confederate College 75	Holland College			5		
Primary Care Paramedic - on-car 5 12 Confederate College 75		Paramedic				
Confederate College 75						
	Confederate College	Timaly care rarametate on car	75	3	12	
	confederate confege	Technologist/Technician	75			

	S	Tot	Total Student Hours		
Education Institution	Discipline/Sub-discipline	FY 19-20	FY 20-21	FY 21-22	
	Medical Radiation Technology	75			
University of Northern Bri	tish Columbia	1,415	441		
	Social Work	1,415	441		
	Bachelor of Social Work	965	441		
	Master of Social Work	450			
University of Waterloo			462		
	Social Work		462		
	Master of Social Work		462		
Selkirk College		240			
	Administration	240			
	Health Unit Coordinator/Nursing Unit Clerk	240			
University of Western Ont	ario		400		
	Other Health		400		
	Masters of Public Health		400		
Ryerson University			112		
	Food & Nutrition		112		
	Other		112		
Center for Distance Educa	tion	225			
	Health Information Management	225			
	Health Information Management	225			
York University			338		
	Social Work		338		
	Master of Social Work		338		
HealthcareCAN		70			
	Health Information Management	70			
	Health Information Management	70			
University of Saskatchewa	ın	40			
	Food & Nutrition	40			
	Dietitian	40			
CAN-Cdn Healthcare Asso	ciation	35			
	Health Information Management	35			
	Health Information Management	35			
Grand Total		263,099	234,495	315,030	

APPENDIX E — NEW HIRE ORIENTATION COURSE-STUDENT EDUCATION QUESTIONS

Question	Answer		
Have you had a student practicum or placement	Yes		
at a PHSA site?	Not Sure		
Select the site name(s) where your practicum or	BC Cancer		
placement took place. If Other, please specify	BC Centre for Disease Control		
the name of the site.	BC Children's Hospital		
	BC Emergency Health Services (BC Ambulance)		
	BC Women's Hospital		
	BC's Agency for Pathology and L	aboratory	
	Burnaby Centre for Mental Heal	· ·	
	Corrections Health Services		
	Forensic Psychiatric Hospital		
	Lower Mainland Pathology and	Laboratory Medicine	
	PHSA Corporate Services	,	
	Sunny Hill Health Centre for Chil	ldren	
	Other (see next question)		
Select the educational institution you were	AET Paramedic Academy	Simon Fraser University	
attending at the time of your practicum.	BCIT	Stenberg College	
, .	Camosun College	Thompson Rivers University	
	Capilano University	Trinity Western University	
	CDI College	University of Alberta	
	Douglas College	University of British Columbia	
	Heartsafe First Aid Training	University of British Columbia -	
	Justice Institute of BC	Okanagan	
	Kwantlen Polytechnic	University of Northern British	
	University	Columbia	
	Langara College	University of the Fraser Valley	
	Nicola Valley Institute of	University of Toronto	
	Technology	University of Victoria	
	Okanagan College	Vancouver Career College	
	Other	Vancouver Community College	
	Queens University	West Coast College of Health Care	
Select the discipline you graduated from.	Art Therapist	Paramedic - Advanced Care	
	Child and Youth Care Worker	Paramedic - Emergency Medical	
	Clerical - General	Responder	
	Clinical Genetics Technologist	Paramedic - Primary Care	
	Dentist	Pharmacist	
	Dietitian	Pharmacy Technician	
	Health Care Assistant	Physician	
	Health Information	Physiotherapist	
	Management	Psychology - Clinical	
	Leadership	Psychology - Counselling	
	Medical Devise Reprocessing	Psychology - other	
	Technician	Public Health	
	Medical Laboratory Assistant	Radiation Therapist	
	Medical Laboratory	Radiology Tech	
	Technologist	Recreation Therapist	
	Medical Office Assistant	Rehabilitation Assistant	
	Midwives	Respiratory Therapist	

Question	Answer	
	Music Therapist Nuclear Medicine Tech Nursing - LPN Nursing - NP Nursing - RN Nursing - RPN Occupational Therapist	Social Work Speech & Language Pathologist Unit Clerk /Unit Coordinator Other
Select the year that you completed your program of study.	Enter 4-digit year	
If you had a student practice experience at PHSA, did it encourage you to come back and work	Yes No Neutral Not applicable Other	
Please feel free to share any final comments (as this survey is confidential, please do not include any information that will help us identify you).	Free form text field	